Highlights from the Campus Climate Survey Fall 2020





	2018	2020
Students	258	669
Faculty/Librarians	103	136
Staff/Administrators	143	203





	2018	2020
Students	22.1%	26.5%
Faculty/Librarians	15.7%	10.6%
Staff/Administrators	5.4%	11.5%



Students: Other Diverse Populations

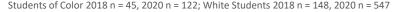
	2018	2020
Sexual Identity	10.4%	16.8%
Gender	4.9%	5.0%
Living w/Disability	27.1%	32.5%

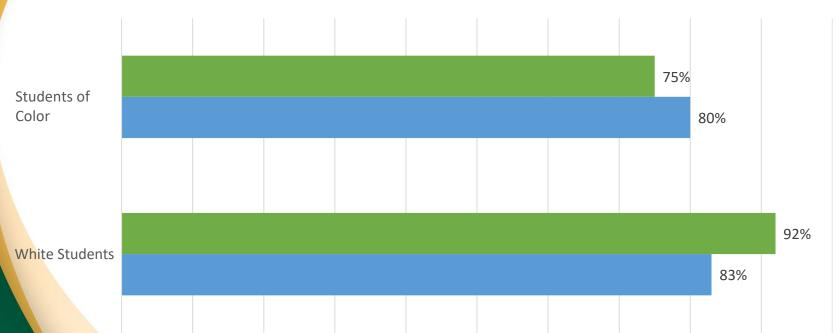


孠

Part I: Welcoming Environment

FSU strives to create a welcoming environment for all members of the university community. How well does FSU succeed in this goal? (% Very Well/Well)

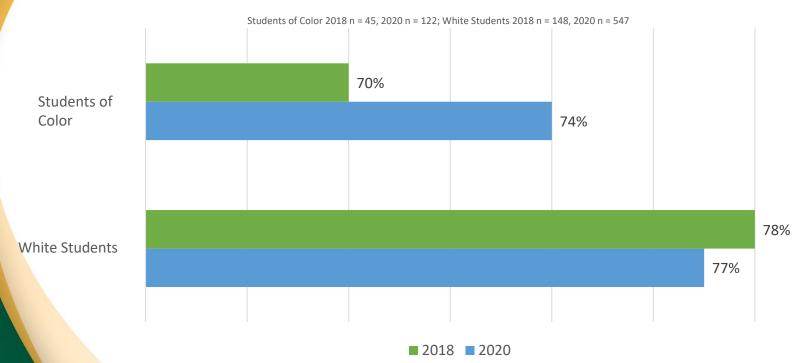






Part I: Welcoming Environment

I feel like I belong here (% Strongly Agree/ Agree)

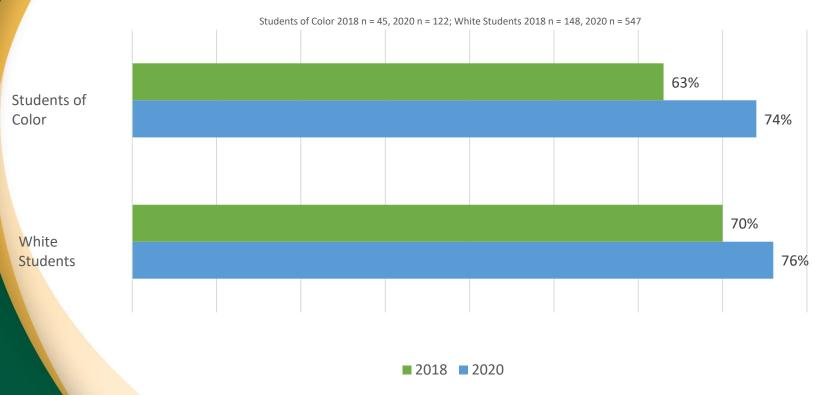






Part II: Diverse Relationships

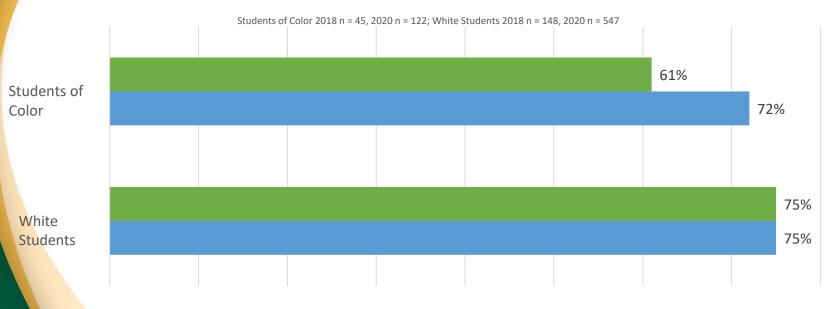
FSU strives to provide experiences outside the classroom that are culturally and socially diverse. How well does FSU succeed in this goal? (% Very Well/Well)





Part II: Diverse Relationships

FSU strives to provide experiences in the classroom that are culturally and socially diverse. How well does FSU succeed in this goal? (% Very Well/Well)



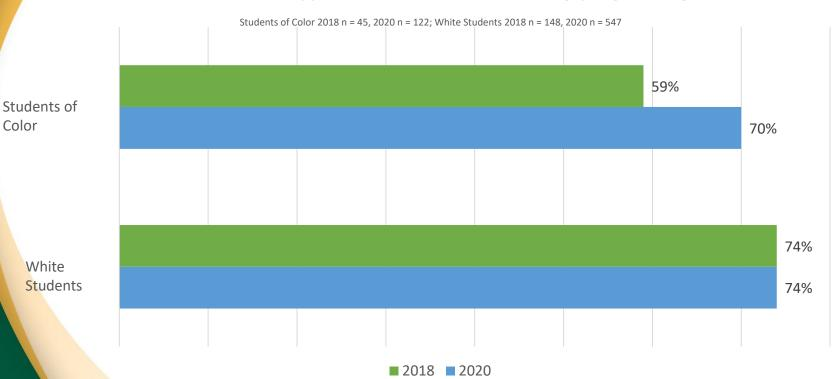






Part III: Inclusive Delivery

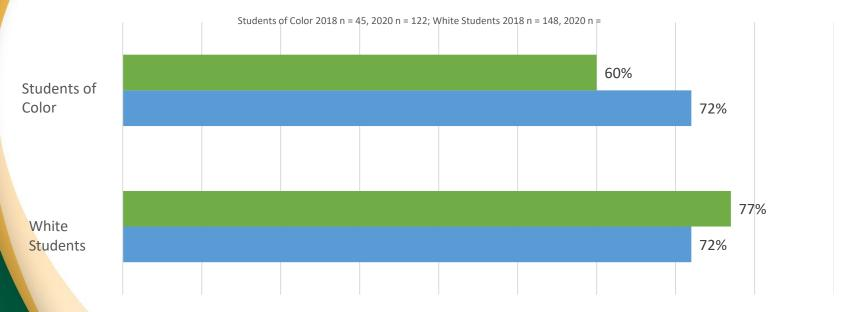
Faculty, staff members and administrators at FSU are sensitive to the needs of all types of students. (% Strongly Agree/Agree)





Part III: Inclusive Delivery

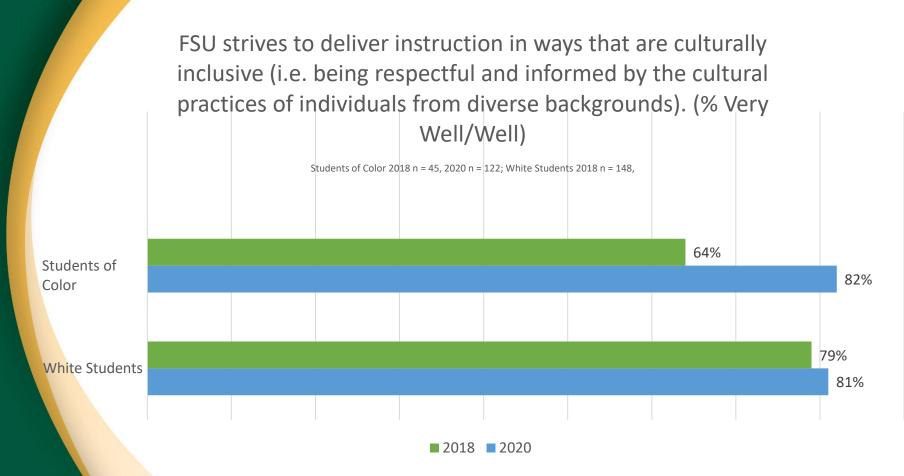
FSU strives to provide out-of-class experiences that are culturally inclusive (i.e. being respectful and informed by the cultural practices of individual backgrounds). (% Very Well/Well)







Part III: Inclusive Delivery





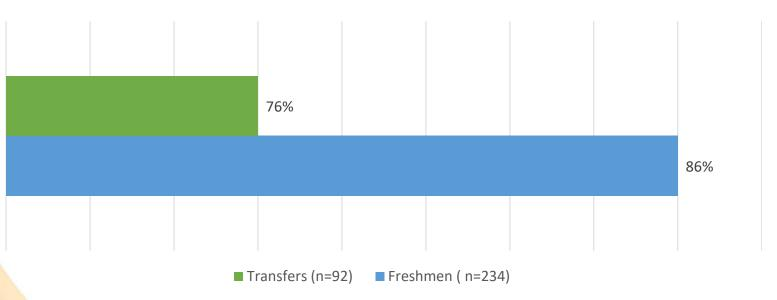
Overall, transfer students report a less positive experience, with a few important exceptions





Welcoming Environment

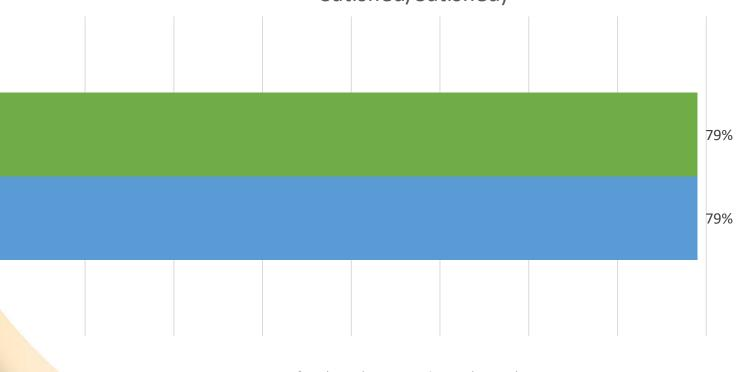
FSU strives to create a welcoming environment for all members of the university community. How well does FSU succeed in this goal? (% Very Well, Well)





Welcoming Environment

How satisfied are you with your experiences at FSU? (% Very Satisfied/Satisfied)





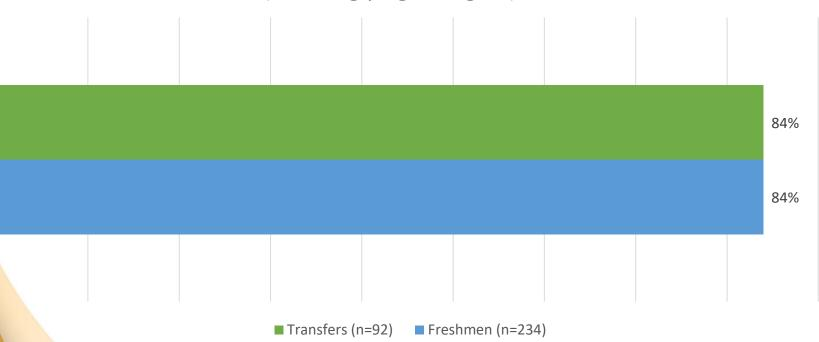






Inclusive Delivery

FSU provides the support students need to succeed academically (% Strongly Agree/Agree)



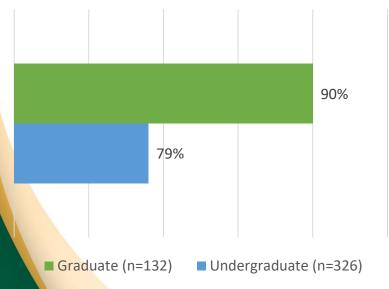


Overall, graduate students report a very positive experience

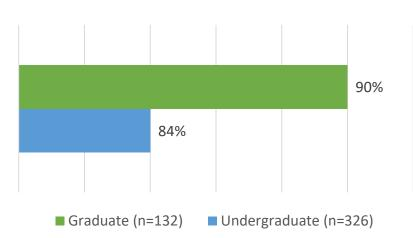


Welcoming Environment

How satisfied are you with your experiences at FSU? (% Very Satisfied/Satisfied)



FSU strives to create a welcoming environment for all members of the university community. How well does FSU succeed in this goal? (% Very Well/Well)





Diverse Relationships

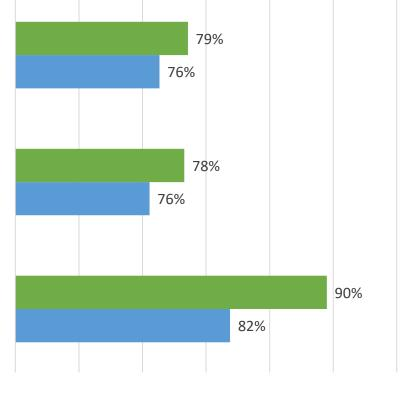
FSU strives to provide experiences outside the classroom that are culturally and socially diverse.

FSU strives to provide experiences in the classroom that are culturally and socially diverse.

FSU strives to provide an environment where all members of the university community can benefit from culturally and socially diverse relationships.

■ Graduate (n=132)

■ Undergraduate (n=326)

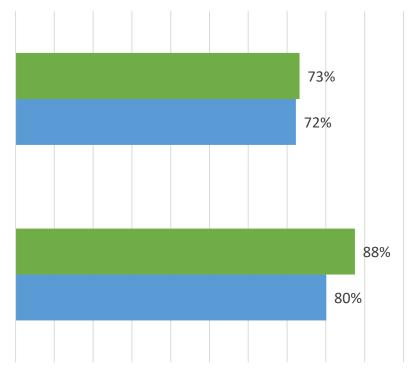




Inclusive Delivery

FSU strives to provide out-of-class experiences that are culturally inclusive (i.e. being respectful and informed by the cultural practices of individual backgrounds).

FSU strives to deliver instruction in ways that are culturally inclusive (i.e. being respectful and informed by the cultural practices of individuals from diverse backgrounds).



■ Graduate (n=132)

■ Undergraduate (n=326)



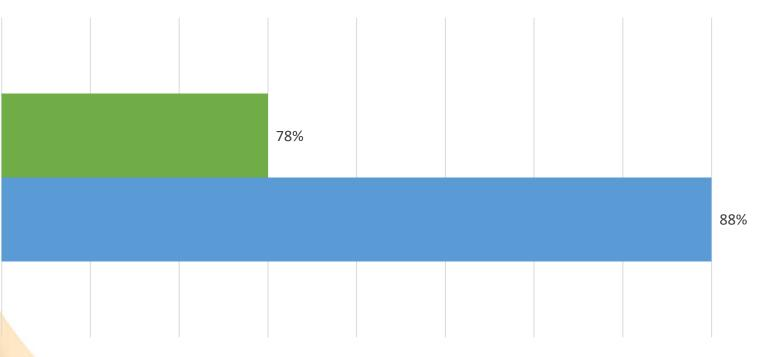
厚

Overall, females report a more positive experience, with a few exceptions, one of which is campus safety



Welcoming Environment

How satisfied are you with your experiences at FSU? (% Very Satisfied/Satisfied)

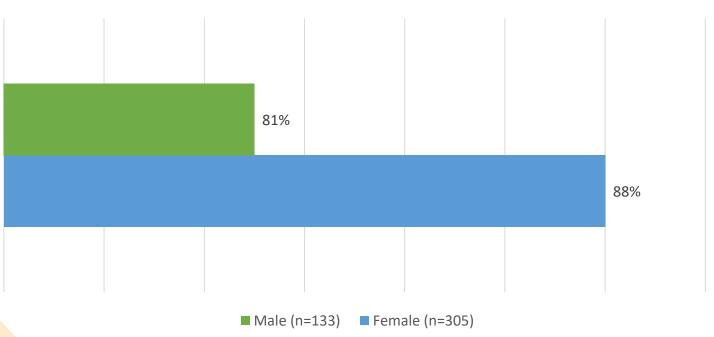


■ Male (n=133) ■ Female (n=305)



Welcoming Environment

FSU strives to create a welcoming environment for all members of the university community. How well does FSU succeed in this goal? (% Very Well/Well)





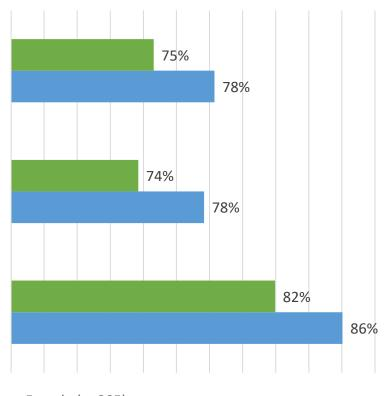
Diverse Relationships

FSU strives to provide experiences outside the classroom that are culturally and socially diverse. How well does FSU succeed in this goal?

FSU strives to provide experiences in the classroom that are culturally and socially diverse. How well does FSU succeed in this goal?

FSU strives to provide an environment where all members of the university community can benefit from culturally and socially diverse relationships. How well does FSU succeed in this goal?

■ Male (n=133) ■ Female (n=305)



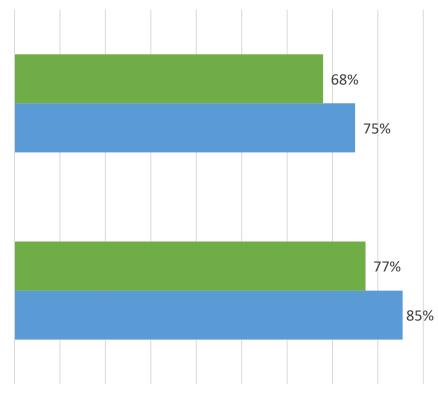


Inclusive Delivery

% Very Well/Well

FSU strives to provide out-of-class experiences that are culturally inclusive (i.e. being respectful and informed by the cultural practices of individuals from diverse backgrounds). How well does FSU succeed in this goal?

FSU strives to deliver instruction in ways that are culturally inclusive (i.e. being respectful and informed by the cultural practices of individuals from diverse backgrounds). How well does FSU succeed in this goal?



■ Male (n=133) ■ Female (n=305)



New questions added to the 2020 survey



During the course of the 2019/20 academic year, how often did you access the programs and/or services provided by the Center for Diversity and Inclusiveness (CDI)? (Students Only)

	All Respondents	Rac./Eth. Diverse
Daily	1%	2%
Weekly	3%	6%
Monthly	5%	11%
Rarely	10%	11%
Never – but aware of it	49%	42%
Never – unaware of it	24%	18%
Not enrolled 2019-20	8%	9%



Over the past 12 months, how often have you inadvertently offended someone at FSU in relation to identity?

1 or more times:

	All Respondents	Rac./Eth. Diverse
Students	6%	5%
Faculty/Librarians	34%	25%
Staff/Administrators	25%	10%



Over the past 12 months, how often have you experienced a discriminatory event at FSU related to your identity?

1 or more times:

	All Respondents	Rac./Eth. Diverse
Students	16%	19%
Faculty/Librarians	29%	33%
Staff/Administrators	27%	47%

