Export Data CSV

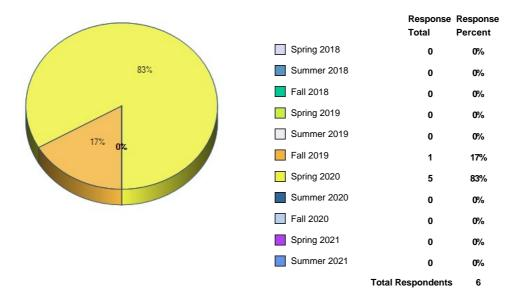
Graduating Student Feedback 2019 & 2020

Survey Title:

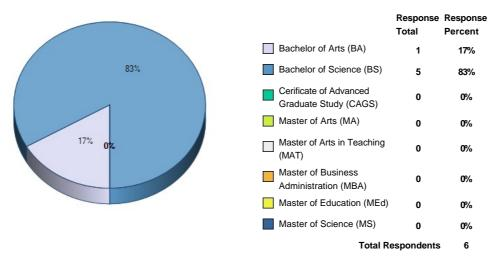
Graduating Student Feedback

Responses By Question Analysis:

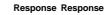
1. Please select the semester will you complete your program requirements from the list below:

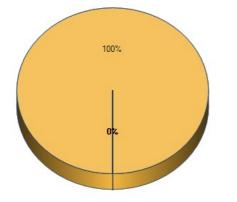


2. Please select the Degree you are currently completing at Fitchburg State University from the list below:



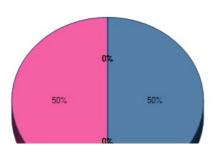
 $\textbf{3.} \ \textbf{Please select the major field your studied for your degree:}$





	Response Total	Response Percent
Arts Education (MEd only)	0	0%
Biology	0	0%
Business Administration	0	0%
Chemistry	0	0%
Clinical Mental Health Counseling	0	0%
Communication (MS only)	0	0%
Communications Media	0	0%
Computer Information Systems	0	0%
Computer Science	0	0%
Criminal Justice	0	0%
Curriculum and Teaching	0	0%
Early Childhood Education	0	0%
Educational Leadership	0	0%
Economics	0	0%
Elementary Education	0	0%
English Studies	0	0%
Environmental and Earth Science	0	0%
Exercise and Sports Science	0	0%
Game Design	0	0%
Geographic Science and Technology	0	0%
History	0	0%
Human Services	0	0%
Industrial Technology	0	0%
Interdisciplinary Studies	0	0%
LECOM Early Acceptance	0	0%
Mathematics	0	0%
Middle School Education	0	0%
Nursing - General	0	0%
Nursing - LPN to Baccalaureatte	0	0%
Nursing - RN to Baccalaureatte	0	0%
Occupational/Vocational Education	0	0%
Political Science	6	100%
Psychological Science	0	0%
Sociology	0	0%
Special Education	0	0%
(Grades 5-12)	0	0%
Total Re	espondents	6

${\bf 4}$. Please select your minor from the list below:

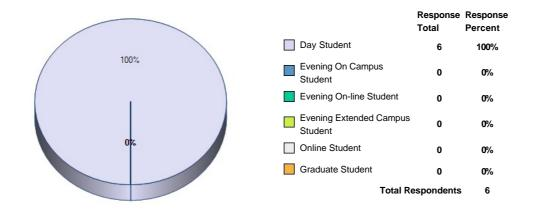


	Response Total	Response Percent
African-American Studies	0	0%
American Studies	0	0%
Art	0	0%
Art History	0	0%
Asian Studies	0	0%



Biology	0	0%
Business Administration	0	0%
Chemistry	0	0%
Communication Studies	0	0%
Computer Science	0	0%
Construction Technology	0	0%
Criminal Justice	0	0%
Deaf Studies	0	0%
Disability Studies	0	0%
Early Childhood Education	0	0%
Economics	0	0%
English Studies - Literature	0	0%
English Studies Professional Writing	0	0%
Environmental and Earth Science	0	0%
Film Studies	0	0%
French	0	0%
Game Design	0	0%
Geographic Design	0	0%
History	0	0%
History Secondary Education	0	0%
Industrial Training	0	0%
International Studies	0	0%
Latin	0	0%
Manufacturing Technology	0	0%
Mathematics	0	0%
Mathematics for Education	0	0%
Middle School Education	0	0%
Music	0	0%
Neuroscience, Behavior, and Cognition	0	0%
Peace Studies	0	0%
Philosophy	0	0%
Political Science	0	0%
Psychological Science	1	50%
Romance Languages	0	0%
Social Science	0	0%
Sociology	0	0%
Spanish	0	0%
Special Education	0	0%
Studio Art	0	0%
Theater	0	0%
Women, Gender and Sexuality Studies	0	0%
None	1	50%
Total Respo		2
(skipped this qu	estion)	4

 ${\bf 5}$. Please select the student group you most identify with from the list below:



$\textbf{6.} \ \textbf{Please rate the following academic experiences at Fitchburg State University:}$

	•	•		•					
	Excellent	Very Good	Good	Fair	Poor	Not Applicable	Response Total	Points	Avg
Availability of classes (e.g. time offered, seats open)	33.33% (2)	50% (3)	16.67% (1)	0% (0)	0% (0)	0% (0)	6		
Frequency of course offerings	33.33% (2)	33.33% (2)	0% (0)	16.67% (1)	16.67% (1)	0% (0)	6		
Size of classes	66.67% (4)	33.33% (2)	0% (0)	0% (0)	0% (0)	0% (0)	6		
Quality of instruction	33.33% (2)	33.33% (2)	33.33% (2)	0% (0)	0% (0)	0% (0)	6		
Quality of texts and other instructional materials	16.67% (1)	16.67% (1)	50% (3)	16.67% (1)	0% (0)	0% (0)	6		
Availability of faculty outside of the classroom	33.33% (2)	33.33% (2)	33.33% (2)	0% (0)	0% (0)	0% (0)	6		
Timeliness and relevance of course content	33.33% (2)	33.33% (2)	16.67% (1)	0% (0)	16.67% (1)	0% (0)	6		
Quality of high impact (outside the classroom) experiences (e.g. internships, practicum, etc.)	50% (3)	16.67% (1)	33.33% (2)	0% (0)	0% (0)	0% (0)	6		
Overall level of challenge in the coursework	50% (3)	16.67% (1)	16.67% (1)	0% (0)	16.67% (1)	0% (0)	6		
Match between career goals and course-of- study requirements	66.67% (4)	0% (0)	16.67% (1)	16.67% (1)	0% (0)	0% (0)	6		
Overall level of faculty advisement	50% (3)	16.67% (1)	16.67% (1)	16.67% (1)	0% (0)	0% (0)	6		
					Total R	espondents	6		

7. Please rate the quality of the facilities and activities offered at Fitchburg State University:

	Excellent	Very Good	Good	Fair	Poor	No Interaction	Response Total	Points	Avg
Classrooms	20% (1)	20% (1)	40% (2)	0% (0)	20% (1)	0% (0)	5		
Labs	40% (2)	0% (0)	0% (0)	20% (1)	0% (0)	40% (2)	5		
Other General facilities (e.g. studios, gym)	0% (0)	50% (3)	16.67% (1)	0% (0)	0% (0)	33.33% (2)	6		
Computer Labs	16.67% (1)	16.67% (1)	16.67% (1)	0% (0)	0% (0)	50% (3)	6		
Library	66.67% (4)	33.33% (2)	0% (0)	0% (0)	0% (0)	0% (0)	6		
Technology in the classroom	33.33% (2)	16.67% (1)	33.33% (2)	16.67% (1)	0% (0)	0% (0)	6		
Online technologies utilized in your classes	33.33% (2)	16.67% (1)	33.33% (2)	16.67% (1)	0% (0)	0% (0)	6		
Musical or theatrical performances on- campus	16.67% (1)	0% (0)	33.33% (2)	0% (0)	0% (0)	50% (3)	6		
Intramural athletic offerings	16.67% (1)	0% (0)	16.67% (1)	0% (0)	0% (0)	66.67% (4)	6		
Intercollegiate athletic events	16.67% (1)	0% (0)	0% (0)	0% (0)	16.67% (1)	66.67% (4)	6		

					Total R	6	
Student Organizations	16.67% (1)	33.33% (2)	0% (0)	0% (0)	16.67% (1)	33.33% (2)	6
Greek Life	16.67% (1)	0% (0)	0% (0)	0% (0)	16.67% (1)	66.67% (4)	6

8. How well did Fitchburg State University prepare you in terms of the following skill sets:

	Very Well	Well	Neutral	Poorly	Very Poorly	Response Total	Points	Avg
Ability to think analytically and logically	83.33% (5)	0% (0)	0% (0)	16.67% (1)	0% (0)	6		
Ability to acquire new skills and knowledge on your own	83.33% (5)	0% (0)	0% (0)	16.67% (1)	0% (0)	6		
Ability to use the knowledge, ideas, or perspectives gained from your major field	83.33% (5)	16.67% (1)	0% (0)	0% (0)	0% (0)	6		
Ability to orally communicate well	50% (3)	50% (3)	0% (0)	0% (0)	0% (0)	6		
Ability to judge information/ideas/actions/conclusions based on sources/methods/reasoning	66.67% (4)	33.33% (2)	0% (0)	0% (0)	0% (0)	6		
Ability to write effectively	83.33% (5)	16.67% (1)	0% (0)	0% (0)	0% (0)	6		
Ability to use information technology in intellectual and/or professional pursuits	66.67% (4)	16.67% (1)	0% (0)	16.67% (1)	0% (0)	6		
Ability to understand and appreciate cultural and ethnic differences between people	50% (3)	33.33% (2)	0% (0)	16.67% (1)	0% (0)	6		
Ability to understand international perspectives on economic, political, social, and cultural issues	83.33% (5)	16.67% (1)	0% (0)	0% (0)	0% (0)	6		
Ability to gain an understanding of or appreciation for the arts	33.33% (2)	50% (3)	0% (0)	16.67% (1)	0% (0)	6		
Ability to understand and apply quantitative principles and methods	33.33% (2)	33.33% (2)	16.67% (1)	16.67% (1)	0% (0)	6		
Ability to understand scientific method	50% (3)	16.67% (1)	16.67% (1)	16.67% (1)	0% (0)	6		
				Total Resp	ondents	6		

9. How well did Fitchburg State University prepare you for the following personal and professional situational skill sets:

	Very Well	Well	Neutral	Poorly	Very Poorly	Response Total	Points	Avg
Your ability to work as a member of a team or group	66.67% (4)	0% (0)	16.67% (1)	0% (0)	16.67% (1)	6		
Your ability to get along with people of diverse backgrounds and perspectives	66.67% (4)	16.67% (1)	0% (0)	16.67% (1)	0% (0)	6		
Your ability to lead others effectively	66.67% (4)	0% (0)	16.67% (1)	0% (0)	16.67% (1)	6		
Your ability to evaluate and choose between alternative courses of action	50% (3)	33.33% (2)	0% (0)	16.67% (1)	0% (0)	6		
Your awareness of contemporary issues and their causes and consequences	66.67% (4)	16.67% (1)	0% (0)	16.67% (1)	0% (0)	6		
				Total	Respondents	6		

10. We are always looking for feedback to help us with quality and improvements. Is there something you would like to share with us regarding facilities or your program that wasn't captured above?

3

1. Commuter students need more parking.

- Perhaps a more active shuttle service or larger mode of transportation to carry more students across
- 2. campus could improve overall campus well-being. Overall, I am very confident and satisfied with my learning experience at Fitchburg State University,thus far!
- I used to be an on campus student and it would be nice if dorms were renovated, especially mara village
 and the townhouses. Also, parking is another issue. It would be easier if there were more parking lots available and closer? Something like the civic center, but around the dorms so it wouldn't be so far.

(skipped	
this	
question)	

Total Respondents 3

11. What is your level of agreement with the following statements:

	Strongly Agree	Agree	Neutral	Disagree	Strongly Disagree	No Basis for Judgement	Response Total	Points	Avg
Faculty demonstrated commitment to my learning, personal well being and success	80% (4)	20% (1)	0% (0)	0% (0)	0% (0)	0% (0)	5		
Administrators (e.g. vice presidents, deans and directors) demonstrated commitment to my learning, personal well being and success	20% (1)	0% (0)	40% (2)	0% (0)	0% (0)	40% (2)	5		
Other University staff demonstrated commitment to my learning, personal well being and success	80% (4)	0% (0)	20% (1)	0% (0)	0% (0)	0% (0)	5		
Library resources (e.g. books, database subscriptions, inter- library loan) were adequate for my research and learning needs	80% (4)	20% (1)	0% (0)	0% (0)	0% (0)	0% (0)	5		
Library hours and web resource availability were adequate for my research and learning needs	40% (2)	60% (3)	0% (0)	0% (0)	0% (0)	0% (0)	5		
Library staff were knowledgeable and demonstrated commitment to my learning and academic success.	20% (1)	40% (2)	20% (1)	0% (0)	0% (0)	20% (1)	5		
I learned about research strategies and sources of information from the library staff.	20% (1)	60% (3)	0% (0)	0% (0)	0% (0)	20% (1)	5		
					Total F	Respondents	5		

(skipped this question) 1

12. Please rate your overall experience with the following offices, programs and services at Fitchburg State University:

	Very Positive	Mostly Positive	Neutral	Mostly Negative	Very Negative	No Interaction	Was Unaware	Response Total	Points	Avg
Academic Department Office/Staff	40% (2)	40% (2)	20% (1)	0% (0)	0% (0)	0% (0)	0% (0)	5		
Admissions Office	40% (2)	20% (1)	40% (2)	0% (0)	0% (0)	0% (0)	0% (0)	5		
Advising Center	40% (2)	20% (1)	20% (1)	0% (0)	0% (0)	20% (1)	0% (0)	5		
Bookstore	40% (2)	40% (2)	20% (1)	0% (0)	0% (0)	0% (0)	0% (0)	5		
Capital Planning and Maintenance (e.g. buildings & grounds)	20% (1)	20% (1)	40% (2)	0% (0)	0% (0)	20% (1)	0% (0)	5		
Career Counseling Office	20% (1)	20% (1)	40% (2)	0% (0)	0% (0)	20% (1)	0% (0)	5		
Center for Diversity and Inclusiveness	0% (0)	0% (0)	40% (2)	0% (0)	0% (0)	60% (3)	0% (0)	5		
Chartwell's Dining Services	0% (0)	20% (1)	40% (2)	0% (0)	0% (0)	40% (2)	0% (0)	5		
Commuter Affairs	0% (0)	40% (2)	40% (2)	0% (0)	0% (0)	20% (1)	0% (0)	5		
Counseling Services	0% (0)	0% (0)	60% (3)	0% (0)	0% (0)	40% (2)	0% (0)	5		
Disability Services	0% (0)	0% (0)	40% (2)	0% (0)	0% (0)	60% (3)	0% (0)	5		
Financial Aid	40% (2)	20% (1)	40% (2)	0% (0)	0% (0)	0% (0)	0% (0)	5		
Graduate and Continuing Education (GCE)	0% (0)	0% (0)	40% (2)	0% (0)	0% (0)	60% (3)	0% (0)	5		
Health Services	60% (3)	0% (0)	20% (1)	0% (0)	0% (0)	20% (1)	0% (0)	5		
Housing and Residential Services	20% (1)	20% (1)	20% (1)	0% (0)	0% (0)	40% (2)	0% (0)	5		
Information Desk (Hammond Hall)	40% (2)	20% (1)	20% (1)	0% (0)	0% (0)	20% (1)	0% (0)	5		
International Education (e.g. study abroad)	20% (1)	0% (0)	40% (2)	0% (0)	0% (0)	40% (2)	0% (0)	5		

On-campus Job Recruitment	0% (0)	20% (1)	40% (2)	0% (0)	0% (0)	40% (2)	0% (0)	5
One Card	25% (1)	50% (2)	25% (1)	0% (0)	0% (0)	0% (0)	0% (0)	4
Online Services (e.g. financial aid, registration, add/drop	60% (3)	40% (2)	0% (0)	0% (0)	0% (0)	0% (0)	0% (0)	5
Parking	20% (1)	0% (0)	20% (1)	20% (1)	20% (1)	20% (1)	0% (0)	5
Recreation Services	20% (1)	20% (1)	20% (1)	0% (0)	0% (0)	40% (2)	0% (0)	5
Registrar's Office	40% (2)	40% (2)	20% (1)	0% (0)	0% (0)	0% (0)	0% (0)	5
Shuttle Service	0% (0)	40% (2)	40% (2)	0% (0)	0% (0)	20% (1)	0% (0)	5
Student Accounts	40% (2)	40% (2)	20% (1)	0% (0)	0% (0)	0% (0)	0% (0)	5
Student Development Office	25% (1)	0% (0)	50% (2)	0% (0)	0% (0)	25% (1)	0% (0)	4
Technology Help Desk	20% (1)	40% (2)	20% (1)	0% (0)	0% (0)	20% (1)	0% (0)	5
Tutor Center	0% (0)	0% (0)	40% (2)	0% (0)	0% (0)	60% (3)	0% (0)	5
University Catalog	0% (0)	40% (2)	40% (2)	0% (0)	0% (0)	20% (1)	0% (0)	5
University Email	60% (3)	20% (1)	20% (1)	0% (0)	0% (0)	0% (0)	0% (0)	5
University Police	40% (2)	20% (1)	20% (1)	0% (0)	0% (0)	20% (1)	0% (0)	5
University Website	60% (3)	20% (1)	20% (1)	0% (0)	0% (0)	0% (0)	0% (0)	5
Veteran Services	0% (0)	0% (0)	40% (2)	0% (0)	0% (0)	60% (3)	0% (0)	5
Volunteer Center	0% (0)	20% (1)	40% (2)	0% (0)	0% (0)	40% (2)	0% (0)	5
						Total Res	spondents	5
						(skipped this	s question)	1
13. Is there somethithe questions above?	ng that you	u would like	e to share v	vith us rega	urding our fa	aculty, staff, c	or administrato	ors tha
1. I am extreme		egarding n	ny interaction	ons betwee	n various fa	aculty membe	ers, staffs, and	i –

nat wasn't captured in t

1.	administrators of FSU.	,		
2.	No			
			Total Respondents	2
(skipp	ed			
th	nis	4		
question	n)			
14. u	s there something you would like to s	hare with us regarding our offices, programs	and services at Fitchburg State	Univ

/esity ١g es, prog ig y that wasn't captured in the questions above?

Parking needs to definitely be expanded and more available. 1.

(skipped			
this		5	
question)			

 $15. \ \ \text{Please select your level of agreement with the following statements:}$

	Very High	High	Average	Low	Very Low	Response Total	Points	Avg
Overall satisfaction with my experience with Fitchburg State University	80% (4)	20% (1)	0% (0)	0% (0)	0% (0)	5		
Likelihood that I will recommend the University to others	60% (3)	40% (2)	0% (0)	0% (0)	0% (0)	5		
Likelihood that I will stay connected to the campus after completion of my degree	40% (2)	40% (2)	20% (1)	0% (0)	0% (0)	5		
				Total	Respondents	5		
				(skipped	this question)	1		

16. As we have stated previously, we are always looking for feedback that will help us improve. Is there something more you would like to share with us about your overall experience at Fitchburg State University?

In the future and to show my appreciation,I hope to find ways to contribute back towards the FSU 1.

	community.				
2.	No				
				Total Respondents	2
(skipped	b				
this	5		4		
question)					
47.		 			

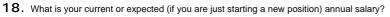
17. As you prepare to leave Fitchburg State University, we would like to know about your short-term plans. Please mark each of the following as they relate to you currently.

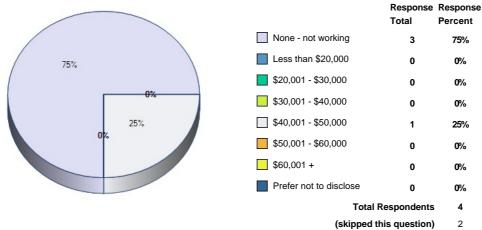
Yes	No	Not Applicable	Response Total	Points	Avg
-----	----	----------------	-------------------	--------	-----

Total Respondents

1

I am currently employed or have a job offer in a field closely related to my current program of study	20% (1)	80% (4)	0% (0)	5
I am currently employed or have a job offer in a field that is not related to my current program of study	40% (2)	60% (3)	0% (0)	5
I am searching for employment in a field closely related to my current program of study	80% (4)	20% (1)	0% (0)	5
I am searching for employment in a field not closely related to my current program of study	0% (0)	100% (5)	0% (0)	5
I have been accepted into a graduate program to continue my education at Fitchburg State University	0% (0)	80% (4)	20% (1)	5
I have been accepted into a graduate or doctoral program to continue my education at another institution	40% (2)	20% (1)	40% (2)	5
I am not planning to continue my education at this time	20% (1)	80% (4)	0% (0)	5
I am pursuing the military	0% (0)	80% (4)	20% (1)	5
			Total Respondents	5
		((skipped this question)	1



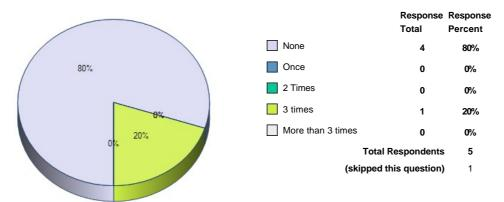


 $19. \ \text{How would you rate the importance of the following while attending Fitchburg State University:}$

	Very Important	Important	Neutral	Unimportant	Very Unimportant	Response Total	Points	Avg
Small, New England campus	60% (3)	40% (2)	0% (0)	0% (0)	0% (0)	5		
Low student-to-faculty ratio	80% (4)	20% (1)	0% (0)	0% (0)	0% (0)	5		
Accessible to my work/home/family	60% (3)	20% (1)	20% (1)	0% (0)	0% (0)	5		
Close-knit, friendly culture	40% (2)	40% (2)	20% (1)	0% (0)	0% (0)	5		
Diversity of student body	60% (3)	40% (2)	0% (0)	0% (0)	0% (0)	5		
Academic program(s)	60% (3)	40% (2)	0% (0)	0% (0)	0% (0)	5		
Affordability	60% (3)	40% (2)	0% (0)	0% (0)	0% (0)	5		
Faculty	80% (4)	20% (1)	0% (0)	0% (0)	0% (0)	5		
Residential life	20% (1)	40% (2)	40% (2)	0% (0)	0% (0)	5		
Facilities	60% (3)	20% (1)	20% (1)	0% (0)	0% (0)	5		
Financial Aid	80% (4)	20% (1)	0% (0)	0% (0)	0% (0)	5		
Many activities in the region	40% (2)	20% (1)	40% (2)	0% (0)	0% (0)	5		
Services/support to first generation students	40% (2)	40% (2)	20% (1)	0% (0)	0% (0)	5		
Volunteer opportunities	40% (2)	20% (1)	40% (2)	0% (0)	0% (0)	5		

	0004 (4)	2 224 (1)	(00) (0)		aa((a)	-
Athletics	20% (1)	20% (1)	40% (2)	20% (1)	0% (0)	5
Military-friendly	20% (1)	60% (3)	20% (1)	0% (0)	0% (0)	5
LGBTQ-friendly	40% (2)	60% (3)	0% (0)	0% (0)	0% (0)	5
Honors Program	40% (2)	20% (1)	40% (2)	0% (0)	0% (0)	5
Employment prospects	40% (2)	60% (3)	0% (0)	0% (0)	0% (0)	5
Internships	40% (2)	60% (3)	0% (0)	0% (0)	0% (0)	5
Study Abroad opportunities	40% (2)	40% (2)	20% (1)	0% (0)	0% (0)	5
ROTC/National Guard	20% (1)	20% (1)	60% (3)	0% (0)	0% (0)	5
				Total	Respondents	5
				(skipped	this question)	1

20. How many times did you change your major at Fitchburg State University?

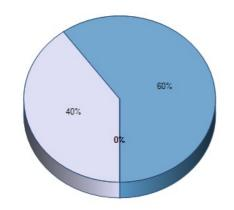


21. As you finish your degree journey at Fitchburg State University, we would like to know how much your time here has impacted your growth. Please select the answer that best fits our impact on your growth below.

	Very Significant	Significant	No Change	Insignificant	Very Insignificant	Response Total	Points	Avg
Academic Growth (broadened your perception of the need to learn)	80% (4)	20% (1)	0% (0)	0% (0)	0% (0)	5		
Personal Growth	80% (4)	20% (1)	0% (0)	0% (0)	0% (0)	5		
Professional Growth (broaden your understanding of the need to continue to learn to achieve your career goals)	80% (4)	20% (1)	0% (0)	0% (0)	0% (0)	5		

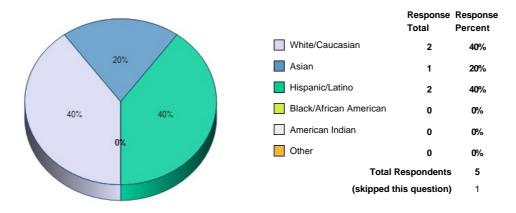
Total Respondents	5
(skipped this question)	1

22. To which gender identity do you most identify?

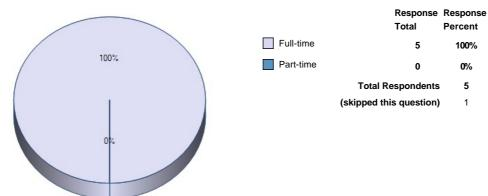


	Response Total	Response Percent
Male	2	40%
Female	3	60%
Transgender Male	0	0%
Transgender Female	0	0%
Do not identify as female, male or transgender	0	0%
Total R	5	
(skipped thi	1	

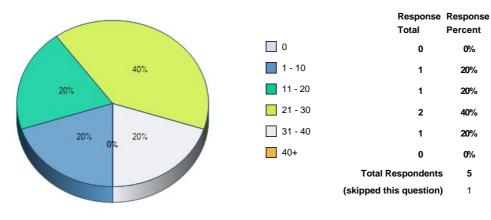
 $\label{eq:23.1} \textbf{23.} \ \textbf{To which racial heritage do you predominantly identify}?$



 ${\bf 24.} \ \, {\rm During \ your \ time \ at \ the \ University, \ did \ you \ attend \ full-time \ or \ part-time?}$



 ${f 25.}$ During your time at the University, approximately how many hours did you work per week?



26. How many dependents do you have (not including yourself)?

	Response Total	Response Percent
1	0	0%
2	0	0%
3	0	0%
4	0	0%
5	0	0%
5+	0	0%
	Total Respondents	0
	(skipped this question)	6