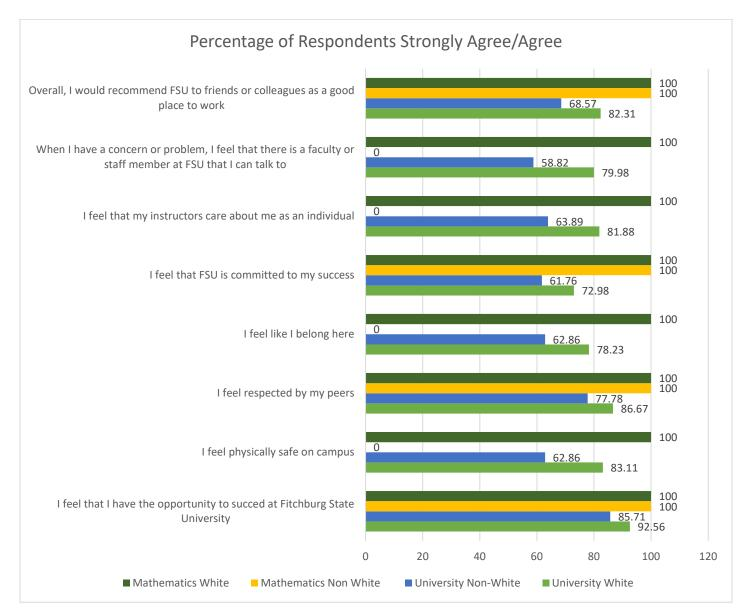
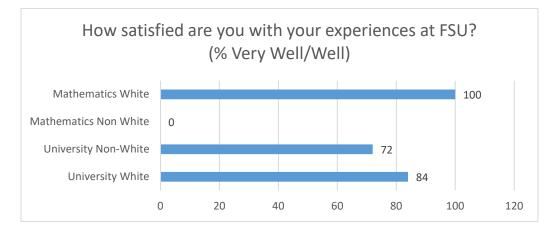
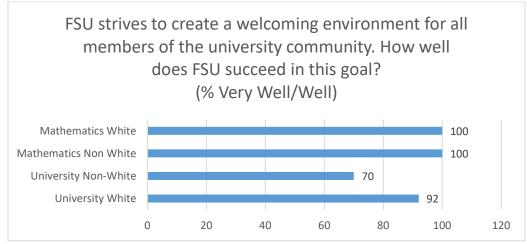
# Fitchburg State University Campus Climate Survey – 2018 Department of Mathematics

University Students: White n=148, Non-White n=36 Mathematics Students: White n= 1, Non-White n=1

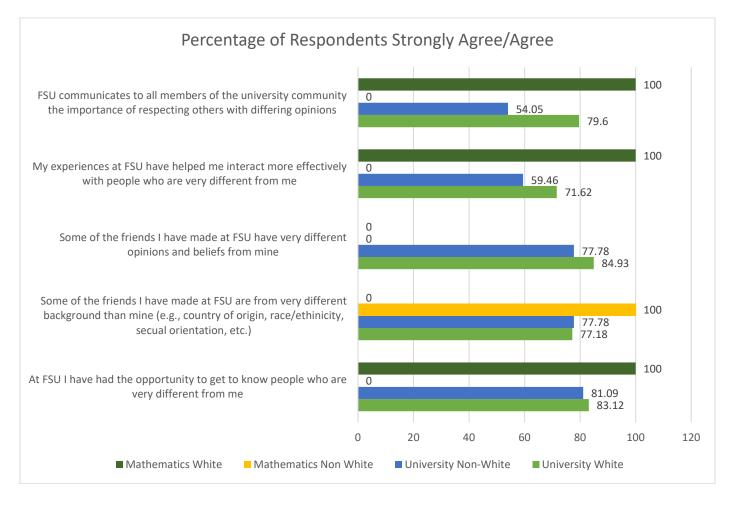
#### Part I: Welcoming Environment

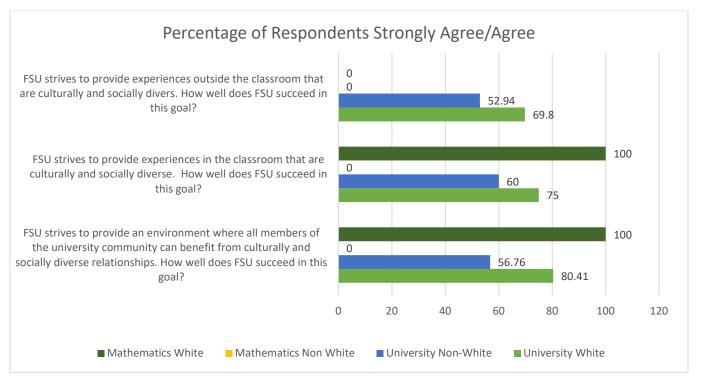




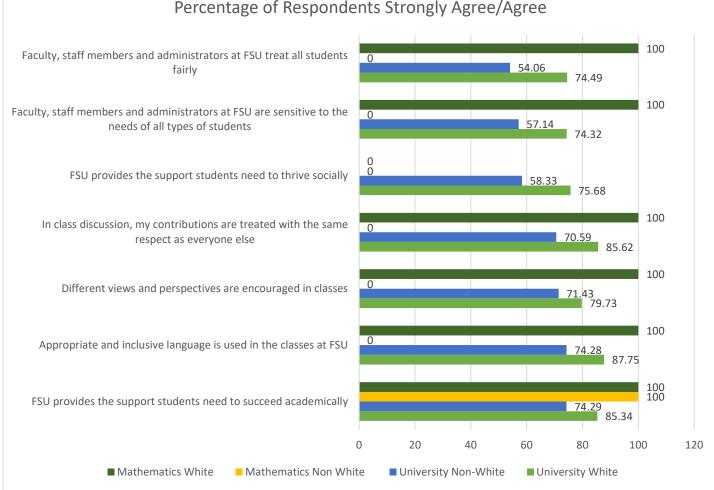


### Part II: Diverse Relationships





#### **Part III: Inclusive Diversity**



## Percentage of Respondents Strongly Agree/Agree



100

100

120

100

FSU strives to provide out-of-class experiences that are culturally inclusive (i.e., being respectful and informed by the cultural pratices 0 of individuals from diverse backgrounds). How well does FSU 54.84 77.08 succeed in this goal? FSU strives to deliver instruction in ways that are culturally inclusive (i.e., being respectful and informed by the cultural practices of 0 individuals from diverse backgrounds). How well does FSU succeed 57.15 79.19 in this goal? 0 20 40 60 80 Mathematics White Mathematics Non White University Non-White University White

4