FITCHBURG STATE UNIVERSITY

First Year Alumni Feedback (2017/18 Graduates)

Survey Title:

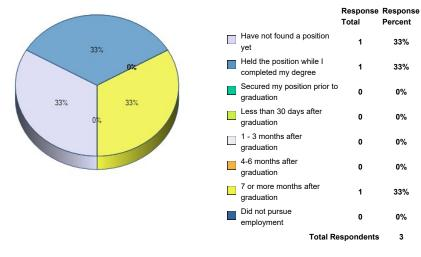
First Year Alumni Feedback (2017/18)

Responses By Question Analysis:

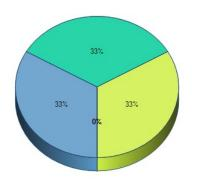
1. We would like to know about your short-term plans. Please mark each of the following as they relate to you currently:

	Yes	No	Not Applicable	Response Total	Points	Avg
I am currently employed or have a job offer in a field directly related to my degree	33.33% (1)0% (0)	66.67% (2)0% (0)	0% (0)0% (0)	3	0	0
I am currently employed or have a job offer in a field that is not related to my degree	66.67% (2)0% (0)	33.33% (1)0% (0)	0% (0)0% (0)	3	0	0
I am searching for employment in a field directly related to my degree	66.67% (2)0% (0)	0% (0)0% (0)	33.33% (1)0% (0)	3	0	0
l am searching for employment in a field not directly related to my degree	33.33% (1)0% (0)	66.67% (2)0% (0)	0% (0)0% (0)	3	0	0
I have been accepted into a graduate program to continue my education at Fitchburg State University	0% (0)0% (0)	100% (3)0% (0)	0% (0)0% (0)	3	0	0
I have been accepted into a graduate or doctoral program to continue my education at another institution	0% (0)0% (0)	100% (3)0% (0)	0% (0)0% (0)	3	0	0
I am not planning to continue my education at this time	100% (3)0% (0)	0% (0)0% (0)	0% (0)0% (0)	3	0	0
I am a member of the Armed Forces	0% (0)0% (0)	100% (3)0% (0)	0% (0)0% (0)	3	0	0
			Total Respondents	3		

2. How long did it take you to find your current position?



3. Are you satisfied with the course of your career thus far?



	Response Total	Response Percent
Very Satisfied	0	0%
Satisfied	1	33%
Neutral	1	33%
Dissatisfied	1	33%
Very Dissatisfied	0	0%
Not Working at This Time	0	0%
Total Re	3	

Total Respondents

2

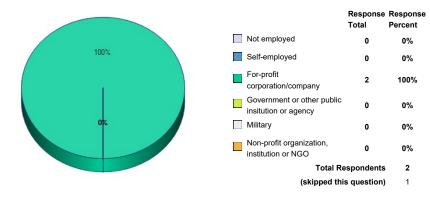
4. Where are you currently employed and what is your job title?

- 1. Fitness coach in Shrewsbury, MA
- 2. Great Wolf Losge, Aquatics Manager

(skipped this

question)

5. In what sector are you employed?



1

6. Please select the industry that best describes your employer.

		Response Total	Response Percent
	N/A - Not working	0	0%
33%	Agriculture	0	0%
6% 0%	Biotech/Pharmaceutical	0	0%
	Business Services	0	0%
33% 33%	Communications/Marketing/PR	0	0%
0%	Computer Science/Technology	0	0%
	Education: Higher Education	0	0%
	Education: PreK - High School	0	0%
	Engineering	0	0%
	Environment	0	0%
	Financial Services	0	0%
	Fine/Performing Arts	0	0%
	Food Service	1	33%
	Healthcare	0	0%
	Hospitality/Tourism/Travel	1	33%
	Information Technology	0	0%
	Law/Legal Services	0	0%
	Manufacturing	0	0%
	Media/Journalism/Publishing	0	0%
	Medicine	0	0%
	Military/Defense	0	0%
	Politics/Public Policy/Advocacy	0	0%
	Retail	0	0%
	Social Services	0	0%
	Sports/Fitness	1	33%
	Technology	0	0%
	Other, please specify	0	0%
	Total Res	spondents	3
 We are always interested in our Alumni's continued inter professional organizations have you joined since completing y 		t. Which, if	any,
1. N/A			
(skipped this	Total Respondence	ndents	1
question)			

question)

8. We believe that Fitchburg State Alumni are always expanding their body of knowledge and would like to know what types of professional development activities you have engaged in since completion of you program of study? (i.e. attended conferences or workshops, given presentation at conference or workshops, conducting scholarly research, licensures or certifications completed, etc.) 1. M/A

Total Respondents 1 (skipped 2 this question) 9. We like to know where our graduates are in the world. Please provide us with the city and state or country in which you currently reside. Worcester, MA 1. 2. Fitchburg Massachusetts Total Respondents 2 (skipped this 1 question)

10. Rate the quality of the following in respect to the degree you received one year ago:

	Excellent	Good	Fair	Poor	Response Total	Points	Avg
Quality of faculty instruction	33.33% (1)0% (0)	66.67% (2)0% (0)	0% (0)0% (0)	0% (0)0% (0)	3	0	0
Level of individual attention	33.33% (1)0% (0)	66.67% (2)0% (0)	0% (0)0% (0)	0% (0)0% (0)	3	0	0
Quality of academic advisement	0% (0)0% (0)	33.33% (1)0% (0)	33.33% (1)0% (0)	33.33% (1)0% (0)	3	0	0
Curriculum linked to job related skills and knowledge	0% (0)0% (0)	66.67% (2)0% (0)	33.33% (1)0% (0)	0% (0)0% (0)	3	0	0
Preparation to meet the demands of my job	0% (0)0% (0)	66.67% (2)0% (0)	0% (0)0% (0)	33.33% (1)0% (0)	3	0	0
Preparation to continue my education	33.33% (1)0% (0)	0% (0)0% (0)	66.67% (2)0% (0)	0% (0)0% (0)	3	0	0
			Tot	tal Respondents	3		

11. Looking back at your academic career at Fitchburg State University, please select your level of agreement with the following:

	Strongly Agree	Agree	Neutral	Disagree	Strongly Disagree	Response Total	Points	Avg
The social and interpersonal skills you developed have impacted your life	33.33% (1) 0% (0)	66.67% (2) 0% (0)	0% (0)0% (0)	0% (0)0% (0)	0% (0)0% (0)	3	0	0
You have benefitted from the personal connections you made		33.33% (1) 0% (0)	66.67% (2) 0% (0)	0% (0)0% (0)	0% (0)0% (0)	3	0	0
You have benefitted from the social networks of which you were/are a part	0% (0)0% (0)	66.67% (2) 0% (0)	0% (0)0% (0)	33.33% (1) 0% (0)	0% (0)0% (0)	3	0	0
The benefits of attending were worth the financial cost	33.33% (1) 0% (0)	0% (0)0% (0)	0% (0)0% (0)	66.67% (2) 0% (0)	0% (0)0% (0)	3	0	0

Total Respondents

3

12. How well did Fitchburg State University prepare you in terms of the following skill sets:

	Very Well	Well	Neutral	Poorly	Very Poorly	Response Total	Points	Avg
Ability to think analytically and logically	33.33% (1) 0% (0)	33.33% (1) 0% (0)	33.33% (1) 0% (0)	0% (0)0% (0)	0% (0)0% (0)	3	0	0
Ability to acquire new skills and knowledge on your own	33.33% (1) 0% (0)	33.33% (1) 0% (0)	33.33% (1) 0% (0)	0% (0)0% (0)	0% (0)0% (0)	3	0	0
Ability to use the knowledge, ideas, or perspectives gained from your major field	33.33% (1) 0% (0)	66.67% (2) 0% (0)	0% (0)0% (0)	0% (0)0% (0)	0% (0)0% (0)	3	0	0
Ability to orally communicate well	66.67% (2) 0% (0)	33.33% (1) 0% (0)	0% (0)0% (0)	0% (0)0% (0)	0% (0)0% (0)	3	0	0
Ability to judge information/ideas/actions/conclusions based on sources/methods/reasoning	66.67% (2) 0% (0)	33.33% (1) 0% (0)	0% (0)0% (0)	0% (0)0% (0)	0% (0)0% (0)	3	0	0
Ability to write effectively	66.67% (2) 0% (0)	33.33% (1) 0% (0)	0% (0)0% (0)	0% (0)0% (0)	0% (0)0% (0)	3	0	0
Ability to use information technology in intellectual and/or professional pursuits	33.33% (1) 0% (0)	33.33% (1) 0% (0)	33.33% (1) 0% (0)	0% (0)0% (0)	0% (0)0% (0)	3	0	0
Ability to understand and appreciate cultural and ethnic differences between people	33.33% (1) 0% (0)	33.33% (1) 0% (0)	33.33% (1) 0% (0)	0% (0)0% (0)	0% (0)0% (0)	3	0	0
Ability to understand international perspectives on economic, political, social, and cultural issues	0% (0)0% (0)	50% (1)0% (0)	50% (1)0% (0)	0% (0)0% (0)	0% (0)0% (0)	2	0	0
Ability to gain an understanding of or appreciation for the arts	0% (0)0% (0)	0% (0)0% (0)	100% (3)0% (0)	0% (0)0% (0)	0% (0)0% (0)	3	0	0
Ability to understand and apply quantitative principles and methods	0% (0)0% (0)	100% (2)0% (0)	0% (0)0% (0)	0% (0)0% (0)	0% (0)0% (0)	2	0	0
Ability to understand scientific method	66.67% (2) 0% (0)	33.33% (1) 0% (0)	0% (0)0% (0)	0% (0)0% (0)	0% (0)0% (0)	3	0	0
				Total Res	spondents	3		

13. How well did Fitchburg State University prepare you for the following personal and professional situational skill sets:

Very Well	Well	Neutral	Poorly	Very Poorly Total	Points	Avg

_

	bility to work as a er of a team or	0% (0)0% (0)	100% (3)0% (0)	0% (0)0% (0)	0% (0)0% (0)	0% (0)0% (0)	3	0	0
with pe backg	bility to get along eople of diverse rounds and ectives	0% (0)0% (0)	66.67% (2)0% (0)	33.33% (1)0% (0)	0% (0)0% (0)	0% (0)0% (0)	3	0	0
Your a effecti	bility to lead others vely	0% (0)0% (0)	66.67% (2)0% (0)	0% (0)0% (0)	33.33% (1)0% (0)	0% (0)0% (0)	3	0	0
and ch	bility to evaluate noose between ative courses of	0% (0)0% (0)	33.33% (1)0% (0)	33.33% (1)0% (0)	33.33% (1)0% (0)	0% (0)0% (0)	3	0	0
conter their c	wareness of nporary issues and ause and quences	0% (0)0% (0)	33.33% (1)0% (0)	66.67% (2)0% (0)	0% (0)0% (0)	0% (0)0% (0)	3	0	0
					Total Re	espondents	3		

14. What did we not ask you about but you feel we should know?

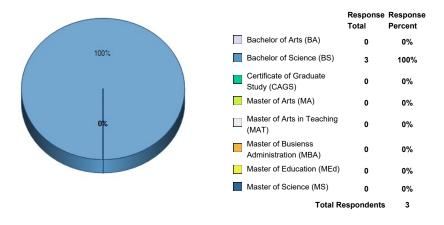
[No Answer Entered]

No responses were entered for this question.

Total Respondents 0

(skipped this question) 3

15. Please select the Degree you completed at Fitchburg State University from the list below.

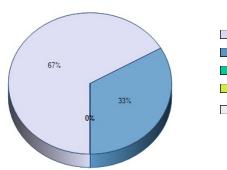


 $\label{eq:16.1} \textbf{16.} \ \ \textbf{Please select the major field studied for your degree:}$

100%	
1	
0%	

		Response Total	Response Percent
	Arts Education (MEd only)	0	0%
	Biology	0	0%
	Business Administration	0	0%
	Chemistry	0	0%
	Clinical Mental Health Counseling	0	0%
	Communication (MS only)	0	0%
	Communications Media	0	0%
	Computer Information Systems	0	0%
	Computer Science	0	0%
	Criminal Justice	0	0%
	Curriculum and Teaching (MEd only)	0	0%
	Early Childhood Education	0	0%
	Educational Leadership and Management (MEd only)	0	0%
	Economics	0	0%
23	Elementary Education	0	0%
	English Studies	0	0%
	Environmental and Earth Science	0	0%
	Exercise and Sports Science	3	100%
	Game Design	0	0%
	Geographic Science and Technology	0	0%
	History	0	0%
	Human Services	0	0%
	Industrial Technology	0	0%
	Interdisciplinary Studies	0	0%
	LECOM Early Acceptance	0	0%
	Mathematics	0	0%
	Middle School Education	0	0%
	Nursing - General	0	0%
	Nursing - LPN to Baccalaureatte	0	0%
	Nursing - RN to Baccalaureatte	0	0%
	Occupational/Vocational Education	0	0%
	Political Science	0	0%
	Psychological Science	0	0%
	Science Education (MEd only)	0	0%
	Sociology	0	0%
	Special Education	0	0%
	Technology Education (Grades 5-12)	0	0%
	Total Re	spondents	3

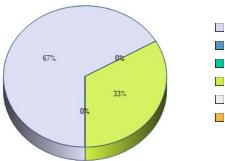
$\ensuremath{\textbf{17.}}\xspace{1.5mm} \ensuremath{\textbf{17.}}\xspace{1.5mm} \ensuremath{\textbf{17.}}\xspace{1.5mm} \ensuremath{\textbf{17.}}\xspace{1.5mm} \ensuremath{\textbf{17.}}\xspace{1.5mm} \ensuremath{\textbf{15.}}\xspace{1.5mm} \ens$



	Total	Percent
Male	2	67%
Female	1	33%
Transgender Male	0	0%
Transgender Female	0	0%
Do not identify as female, male or transgender	0	0%
Total I	Respondents	3

Response Response

 $\textbf{18.} \ \ \text{To which racial heritage do you predominantly identify}?$



	Response Total	Response Percent
White/Caucasian	2	67%
Asian	0	0%
Hispanic/Latino	0	0%
Black/African Amer	ican 1	33%
American Indian	0	0%
Other	0	0%
	Total Respondents	3

19. How many dependents do you have (not including yourself)?

	Response Total	Response Percent
1	0	0%
2	0	0%
3	0	0%
4	0	0%
5	0	0%
5+	0	0%
	Total Respondents	0
	(skipped this question)	3