FITCHBURG STATE UNIVERSITY

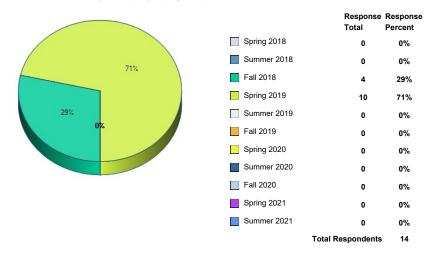
Graduating Student Feedback

Survey Title:

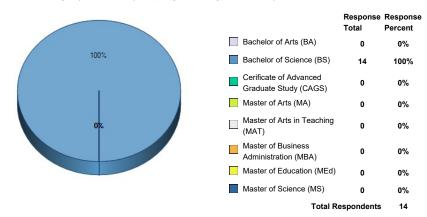
Graduating Student Feedback

Responses By Question Analysis:

1. Please select the semester will you complete your program requirements from the list below:



2. Please select the Degree you are currently completing at Fitchburg State University from the list below:



3. Please select the major field your studied for your degree:

21%	0% 21%
36% 0	21%

		Response Total	Response Percent
	Arts Education (MEd only)	0	0%
	Biology	0	0%
	Business Administration	0	0%
	Chemistry	0	0%
	Clinical Mental Health Counseling	0	0%
	Communication (MS only)	0	0%
	Communications Media	0	0%
	Computer Information Systems	0	0%
	Computer Science	0	0%
	Criminal Justice	0	0%
	Curriculum and Teaching	0	0%
	Early Childhood Education	5	36%
	Educational Leadership	0	0%
	Economics	0	0%
	Elementary Education	3	21%
	English Studies	0	0%
	Environmental and Earth Science	0	0%
	Exercise and Sports Science	0	0%
	Game Design	0	0%
	Geographic Science and Technology	0	0%
6	History	0	0%
	Human Services	0	0%
	Industrial Technology	0	0%
	Interdisciplinary Studies	0	0%
	LECOM Early Acceptance	0	0%
	Mathematics	0	0%
	Middle School Education	0	0%
	Nursing - General	0	0%
	Nursing - LPN to Baccalaureatte	0	0%
	Nursing - RN to Baccalaureatte	0	0%
	Occupational/Vocational Education	3	21%
	Political Science	0	0%
	Psychological Science	0	0%
	Sociology	0	0%
	Special Education	3	21%
	Technology Education (Grades 5-12)	0	0%
	Total Re	spondents	14

4. Please select your minor from the list below:

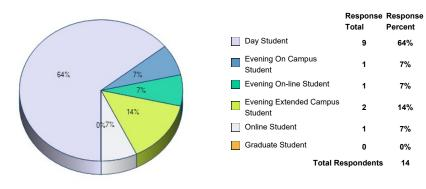
https://survey.fitchburgstate.edu/CustomReport.aspx?CReportID=p2KJ4olK

33%	0% 11% 0%
	22%
22%	0% 11%

	Response Total	Response Percent
African-American Studies	0	0%
American Studies	0	0%
Art	0	0%
Art History	0	0%
Asian Studies	0	0%
Biology	0	0%
Business Administration	0	0%
Chemistry	0	0%
Communication Studies	0	0%
Computer Science	0	0%
Construction Technology	0	0%
Criminal Justice	0	0%
Deaf Studies	0	0%
Disability Studies	2	22%
Early Childhood Education	0	0%
Economics	0	0%
English Studies - Literature	3	33%
English Studies Professional Writing	0	0%
Environmental and Earth Science	0	0%
Film Studies	0	0%
French	0	0%
Game Design	0	0%
Geographic Design	0	0%
History	1	11%
History Secondary Education	0	0%
Industrial Training	0	0%
International Studies	0	0%
Latin	0	0%
Manufacturing Technology	0	0%
Mathematics	0	0%
Mathematics for Education	2	22%
Middle School Education	0	0%
Music	0	0%
Neuroscience, Behavior, and Cognition	0	0%
Peace Studies	0	0%
Philosophy	0	0%
Political Science	0	0%
Psychological Science	0	0%
Romance Languages	0	0%
Social Science	0	0%
Sociology	0	0%
Spanish	0	0%
Special Education	0	0%
Studio Art	0	0%
Theater	0	0%
Women, Gender and Sexuality Studies	0	0%
Sexuality Studies		

Total Respondents9(skipped this question)5

5. Please select the student group you most identify with from the list below:



6. Please rate the following academic experiences at Fitchburg State University:

	Excellent	Very Good	Good	Fair	Poor	Not Applicable	Response Total	Points	Avg
Availability of classes (e.g. time offered, seats open)	14.29% (2) 0% (0)	42.86% (6) 0% (0)	28.57% (4) 0% (0)	14.29% (2) 0% (0)	0% (0)0% (0)	0% (0)0% (0)	14	0	0
Frequency of course offerings	6.67% (1) 0% (0)	26.67% (4) 0% (0)	46.67% (7) 0% (0)	13.33% (2) 0% (0)	6.67% (1) 0% (0)	0% (0)0% (0)	15	0	0
Size of classes	35.71% (5) 0% (0)	42.86% (6) 0% (0)	14.29% (2) 0% (0)	7.14% (1) 0% (0)	0% (0)0% (0)	0% (0)0% (0)	14	0	0
Quality of instruction	28.57% (4) 0% (0)	50% (7)0% (0)	21.43% (3) 0% (0)	0% (0)0% (0)	0% (0)0% (0)	0% (0)0% (0)	14	0	0
Quality of texts and other instructional materials	14.29% (2) 0% (0)	50% (7)0% (0)	28.57% (4) 0% (0)	7.14% (1) 0% (0)	0% (0)0% (0)	0% (0)0% (0)	14	0	0
Availability of faculty outside of the classroom	46.15% (6) 0% (0)	38.46% (5) 0% (0)	15.38% (2) 0% (0)	0% (0)0% (0)	0% (0)0% (0)	0% (0)0% (0)	13	0	0
Timeliness and relevance of course content	28.57% (4) 0% (0)	42.86% (6) 0% (0)	28.57% (4) 0% (0)	0% (0)0% (0)	0% (0)0% (0)	0% (0)0% (0)	14	0	0
Quality of high impact (outside the classroom) experiences (e.g. internships, practicum, etc.)	42.86% (6) 0% (0)	35.71% (5) 0% (0)	14.29% (2) 0% (0)	0% (0)0% (0)	0% (0)0% (0)	7.14% (1) 0% (0)	14	0	0
Overall level of challenge in the coursework	7.14% (1) 0% (0)	57.14% (8) 0% (0)	28.57% (4) 0% (0)	7.14% (1) 0% (0)	0% (0)0% (0)	0% (0)0% (0)	14	0	0
Match between career goals and course-of- study requirements	26.67% (4) 0% (0)	53.33% (8) 0% (0)	20% (3)0% (0)	0% (0)0% (0)	0% (0)0% (0)	0% (0)0% (0)	15	0	0
Overall level of faculty advisement	42.86% (6) 0% (0)	28.57% (4) 0% (0)	21.43% (3) 0% (0)	7.14% (1) 0% (0)	0% (0)0% (0)	0% (0)0% (0)	14	0	0
					Total R	espondents	14		

7. Please rate the quality of the facilities and activities offered at Fitchburg State University:

	Excellent	Very Good	Good	Fair	Poor	No Interaction	Response Total	Points	Avg
Classrooms	30.77% (4) 0% (0)	15.38% (2) 0% (0)	38.46% (5) 0% (0)	0% (0)0% (0)	0% (0)0% (0)	15.38% (2) 0% (0)	13	0	0
Labs	35.71% (5) 0% (0)	14.29% (2) 0% (0)	14.29% (2) 0% (0)	0% (0)0% (0)	0% (0)0% (0)	35.71% (5) 0% (0)	14	0	0
Other General facilities (e.g. studios, gym)	16.67% (2) 0% (0)	33.33% (4) 0% (0)	16.67% (2) 0% (0)	8.33% (1) 0% (0)	0% (0)0% (0)	25% (3)0% (0)	12	0	0
Computer Labs	15.38% (2) 0% (0)	30.77% (4) 0% (0)	38.46% (5) 0% (0)	0% (0)0% (0)	0% (0)0% (0)	15.38% (2) 0% (0)	13	0	0
Library	42.86% (6) 0% (0)	35.71% (5) 0% (0)	7.14% (1) 0% (0)	0% (0)0% (0)	0% (0)0% (0)	14.29% (2) 0% (0)	14	0	0
Technology in the classroom	14.29% (2) 0% (0)	35.71% (5) 0% (0)	35.71% (5) 0% (0)	0% (0)0% (0)	0% (0)0% (0)	14.29% (2) 0% (0)	14	0	0
Online technologies utilized in your classes	14.29% (2) 0% (0)	35.71% (5) 0% (0)	42.86% (6) 0% (0)	0% (0)0% (0)	0% (0)0% (0)	7.14% (1) 0% (0)	14	0	0

Musical or theatrical performances on-	7.69% (1) 0% (0)	30.77% (4) 0% (0)	30.77% (4) 0% (0)	0% (0)0% (0)	0% (0)0% (0)	30.77% (4) 0% (0)	13	0	0
campus									
Intramural athletic offerings	7.69% (1) 0% (0)	15.38% (2) 0% (0)	23.08% (3) 0% (0)	0% (0)0% (0)	7.69% (1) 0% (0)	46.15% (6) 0% (0)	13	0	0
Intercollegiate athletic events	7.69% (1) 0% (0)	23.08% (3) 0% (0)	23.08% (3) 0% (0)	0% (0)0% (0)	7.69% (1) 0% (0)	38.46% (5) 0% (0)	13	0	0
Greek Life	15.38% (2) 0% (0)	7.69% (1) 0% (0)	30.77% (4) 0% (0)	0% (0)0% (0)	0% (0)0% (0)	46.15% (6) 0% (0)	13	0	0
Student Organizations	23.08% (3) 0% (0)	23.08% (3) 0% (0)	15.38% (2) 0% (0)	0% (0)0% (0)	0% (0)0% (0)	38.46% (5) 0% (0)	13	0	0
					Total R	espondents	14		

8. How well did Fitchburg State University prepare you in terms of the following skill sets:

	Very Well	Well	Neutral	Poorly	Very Poorly	Response Total	Points	Avg
Ability to think analytically and logically	35.71% (5) 0% (0)	64.29% (9) 0% (0)	0% (0)0% (0)	0% (0)0% (0)	0% (0)0% (0)	14	0	0
Ability to acquire new skills and knowledge on your own	42.86% (6) 0% (0)	57.14% (8) 0% (0)	0% (0)0% (0)	0% (0)0% (0)	0% (0)0% (0)	14	0	0
Ability to use the knowledge, ideas, or perspectives gained from your major field	57.14% (8) 0% (0)	42.86% (6) 0% (0)	0% (0)0% (0)	0% (0)0% (0)	0% (0)0% (0)	14	0	0
Ability to orally communicate well	46.67% (7) 0% (0)	40% (6)0% (0)	13.33% (2) 0% (0)	0% (0)0% (0)	0% (0)0% (0)	15	0	0
Ability to judge information/ideas/actions/conclusions based on sources/methods/reasoning	30.77% (4) 0% (0)	61.54% (8) 0% (0)	7.69% (1) 0% (0)	0% (0)0% (0)	0% (0)0% (0)	13	0	0
Ability to write effectively	38.46% (5) 0% (0)	61.54% (8) 0% (0)	0% (0)0% (0)	0% (0)0% (0)	0% (0)0% (0)	13	0	0
Ability to use information technology in intellectual and/or professional pursuits	25% (3)0% (0)	66.67% (8) 0% (0)	8.33% (1) 0% (0)	0% (0)0% (0)	0% (0)0% (0)	12	0	0
Ability to understand and appreciate cultural and ethnic differences between people	53.85% (7) 0% (0)	46.15% (6) 0% (0)	0% (0)0% (0)	0% (0)0% (0)	0% (0)0% (0)	13	0	0
Ability to understand international perspectives on economic, political, social, and cultural issues	38.46% (5) 0% (0)	46.15% (6) 0% (0)	15.38% (2) 0% (0)	0% (0)0% (0)	0% (0)0% (0)	13	0	0
Ability to gain an understanding of or appreciation for the arts	23.08% (3) 0% (0)	53.85% (7) 0% (0)	23.08% (3) 0% (0)	0% (0)0% (0)	0% (0)0% (0)	13	0	0
Ability to understand and apply quantitative principles and methods	23.08% (3) 0% (0)	61.54% (8) 0% (0)	7.69% (1) 0% (0)	0% (0)0% (0)	7.69% (1) 0% (0)	13	0	0
Ability to understand scientific method	23.08% (3) 0% (0)	38.46% (5) 0% (0)	30.77% (4) 0% (0)	0% (0)0% (0)	7.69% (1) 0% (0)	13	0	0
				Total Re	spondents	14		

9. How well did Fitchburg State University prepare you for the following personal and professional situational skill sets:

	Very Well	Well	Neutral	Poorly	Very Poorly	Response Total	Points	Avg
Your ability to work as a member of a team or group	61.54% (8)0% (0)	38.46% (5)0% (0)	0% (0)0% (0)	0% (0)0% (0)	0% (0)0% (0)	13	0	0
Your ability to get along with people of diverse backgrounds and perspectives	61.54% (8)0% (0)	38.46% (5)0% (0)	0% (0)0% (0)	0% (0)0% (0)	0% (0)0% (0)	13	0	0
Your ability to lead others effectively	38.46% (5)0% (0)	53.85% (7)0% (0)	7.69% (1)0% (0)	0% (0)0% (0)	0% (0)0% (0)	13	0	0
Your ability to evaluate and choose between alternative courses of action	30.77% (4)0% (0)	53.85% (7)0% (0)	15.38% (2)0% (0)	0% (0)0% (0)	0% (0)0% (0)	13	0	0
Your awareness of contemporary issues and their causes and consequences	38.46% (5)0% (0)	46.15% (6)0% (0)	15.38% (2)0% (0)	0% (0)0% (0)	0% (0)0% (0)	13	0	0
				Total F	Respondents	13		

(skipped this question) 1

10. We are always looking for feedback to help us with quality and improvements. Is there something you would like to share with us regarding facilities or your program that wasn't captured above?

Parking situation needs to be improved and there are frequent issues with printers in technology labs, but 1.

there are few other complaints I have loved my time at FSU

- 2. It would have been nice for this program to have offered 3-4 hybrid courses since the beginning of the program instead of just two. Many of us enrolled in the program could have graduated much more sooner. This program should offer up to 4 hybrid courses a semester for those in the field who have the option/opportunity to take more than 6 credits a semester.
- Some of the classes for the education math minor are a bit challenging for students who are not in fact math
 minors. A few of the courses were geared more towards the math majors and computer science courses.
 Also I feel as thought the math minor for educators is a bit rigid and should allow some more flexibility.
- Scheduling classes began to get much harder come junior year because ed classes were not offered in
 class but only as a grad class online but the courselves was a major requirement. Some courses continued to interfere with one another and some were switched days and times completely well after registration time

which made scheduling difficult. I think it is important for transfer students to be accurately advised. The general adviser does not know all of the requirements, transferable credits, and subtleties of each particular department. When I initially transferred to FSU, I was advised to register for 5 courses that would count towards my degree. Two weeks into my first semester, I was excited, motivated, and optimistic. Unfortunately, after talking to my education

5. professor, I was shocked and chagrined to discover that I did not need to take 3 of the 5 courses I was registered for. I dropped them, and it cost me an extra semester. Not the way I wanted to start my career at FSU. Eventually, I met with the adviser who had misguided me and my grievance was met with a small shrug of the shoulders. This incompetence should be addressed and remedied so it does not happen to another wide-eyed transfer student in the future.

Total Respondents
(skipped
this 9
question)

5

11. What is your level of agreement with the following statements:

	Strongly Agree	Agree	Neutral	Disagree	Strongly Disagree	No Basis for Judgement	Response Total	Points	Avg
Faculty demonstrated commitment to my learning, personal well being and success	66.67% (8) 0% (0)	25% (3)0% (0)	8.33% (1) 0% (0)	0% (0)0% (0)	0% (0)0% (0)	0% (0)0% (0)	12	0	0
Administrators (e.g. vice presidents, deans and directors) demonstrated commitment to my learning, personal well being and success	33.33% (4) 0% (0)	16.67% (2) 0% (0)	41.67% (5) 0% (0)	0% (0)0% (0)	0% (0)0% (0)	8.33% (1) 0% (0)	12	0	0
Other University staff demonstrated commitment to my learning, personal well being and success	25% (3)0% (0)	58.33% (7) 0% (0)	8.33% (1) 0% (0)	0% (0)0% (0)	0% (0)0% (0)	8.33% (1) 0% (0)	12	0	0
Library resources (e.g. books, database subscriptions, inter- library loan) were adequate for my research and learning needs	50% (6)0% (0)	41.67% (5) 0% (0)	8.33% (1) 0% (0)	0% (0)0% (0)	0% (0)0% (0)	0% (0)0% (0)	12	0	0
Library hours and web resource availability were adequate for my research and learning needs	41.67% (5) 0% (0)	41.67% (5) 0% (0)	8.33% (1) 0% (0)	8.33% (1) 0% (0)	0% (0)0% (0)	0% (0)0% (0)	12	0	0
Library staff were knowledgeable and demonstrated commitment to my learning and academic success.	50% (6)0% (0)	16.67% (2) 0% (0)	16.67% (2) 0% (0)	0% (0)0% (0)	0% (0)0% (0)	16.67% (2) 0% (0)	12	0	0
I learned about research strategies and sources of information from the library staff.	33.33% (4) 0% (0)	41.67% (5) 0% (0)	16.67% (2) 0% (0)	0% (0)0% (0)	0% (0)0% (0)	8.33% (1) 0% (0)	12	0	0
						espondents	12		
					(skipped t	his question)	2		

12. Please rate your overall experience with the following offices, programs and services at Fitchburg State University:

	Very Positive	Mostly Positive	Neutral	Mostly Negative	Very Negative	No Interaction	Was Unaware	Response Total	Points	Avg
Academic Department Office/Staff	33.33% (4) 0% (0)	50% (6)0% (0)	16.67% (2) 0% (0)	0% (0)0% (0)	0% (0)0% (0)	0% (0)0% (0)	0% (0)0% (0)	12	0	0
Admissions Office								12	0	0

	33.33% (4) 0% (0)	33.33% (4) 0% (0)	25% (3)0% (0)	0% (0)0% (0)	0% (0)0% (0)	8.33% (1) 0% (0)	0% (0)0% (0)			
Advising Center	25% (3)0% (0)	33.33% (4) 0% (0)	16.67% (2) 0% (0)	8.33% (1) 0% (0)	0% (0)0% (0)	16.67% (2) 0% (0)	0% (0)0% (0)	12	0	0
Bookstore		. ,	9.09% (1) 0% (0)			0% (0)0% (0)	0% (0)0% (0)	11	0	0
Capital Planning				.,		.,				
and Maintenance (e.g. buildings & grounds)	8.33% (1) 0% (0)	66.67% (8) 0% (0)	8.33% (1) 0% (0)	0% (0)0% (0)	0% (0)0% (0)	8.33% (1) 0% (0)	8.33% (1) 0% (0)	12	0	0
Career Counseling Office	8.33% (1) 0% (0)	8.33% (1) 0% (0)	8.33% (1) 0% (0)	0% (0)0% (0)	0% (0)0% (0)	58.33% (7) 0% (0)	16.67% (2) 0% (0)	12	0	0
Center for Diversity and Inclusiveness	8.33% (1) 0% (0)	16.67% (2) 0% (0)	16.67% (2) 0% (0)	0% (0)0% (0)	0% (0)0% (0)	50% (6)0% (0)	8.33% (1) 0% (0)	12	0	0
Chartwell's Dining Services	16.67% (2) 0% (0)	33.33% (4) 0% (0)	. ,	0% (0)0% (0)	. ,	16.67% (2) 0% (0)	8.33% (1) 0% (0)	12	0	0
Commuter Affairs	8.33% (1)	16.67% (2)	. ,	0% (0)0%	. ,	41.67% (5)	8.33% (1)	12	0	0
Counseling	0% (0) 16.67% (2)	0% (0) 25% (3)0%	(0) 8.33% (1)	(0) 0% (0)0%	(0) 8.33% (1)	0% (0) 33.33% (4)	0% (0) 8.33% (1)	12	0	0
Services	0% (0) 9.09% (1)	(0) 27.27% (3)	0% (0) 9.09% (1)	(0) 0% (0)0%	0% (0) 0% (0)0%	0% (0) 45.45% (5)	0% (0) 9.09% (1)			
Disability Services	0% (0)	0% (0)	0% (0)	(0)	(0)	0% (0)	0% (0)	11	0	0
inancial Aid	16.67% (2) 0% (0)	50% (6)0% (0)	8.33% (1) 0% (0)	8.33% (1) 0% (0)	0% (0)0% (0)	8.33% (1) 0% (0)	8.33% (1) 0% (0)	12	0	0
Graduate and Continuing Education (GCE)	25% (3)0% (0)	25% (3)0% (0)	16.67% (2) 0% (0)	8.33% (1) 0% (0)	0% (0)0% (0)	25% (3)0% (0)	0% (0)0% (0)	12	0	0
Health Services	25% (3)0% (0)	16.67% (2) 0% (0)	25% (3)0% (0)	8.33% (1) 0% (0)	0% (0)0% (0)	16.67% (2) 0% (0)	8.33% (1) 0% (0)	12	0	0
Housing and Residential Services	16.67% (2) 0% (0)	41.67% (5) 0% (0)	16.67% (2) 0% (0)	0% (0)0% (0)	0% (0)0% (0)	16.67% (2) 0% (0)	8.33% (1) 0% (0)	12	0	0
nformation Desk Hammond Hall)	25% (3)0% (0)	41.67% (5) 0% (0)	16.67% (2) 0% (0)	0% (0)0% (0)	0% (0)0% (0)	8.33% (1) 0% (0)	8.33% (1) 0% (0)	12	0	0
nternational Education (e.g. study abroad)	16.67% (2) 0% (0)	8.33% (1) 0% (0)	16.67% (2) 0% (0)	0% (0)0% (0)	0% (0)0% (0)	41.67% (5) 0% (0)	16.67% (2) 0% (0)	12	0	0
On-campus Job Recruitment	8.33% (1) 0% (0)	16.67% (2) 0% (0)	8.33% (1) 0% (0)	0% (0)0% (0)	0% (0)0% (0)	50% (6)0% (0)	16.67% (2) 0% (0)	12	0	0
One Card						0% (0)0% (0)		12	0	0
Online Services	078(0)	(0)	(0)	(0)	(0)	(0)	0 78 (0)			
e.g. financial aid, egistration, add/drop	33.33% (4) 0% (0)	66.67% (8) 0% (0)	0% (0)0% (0)	0% (0)0% (0)	0% (0)0% (0)	0% (0)0% (0)	0% (0)0% (0)	12	0	0
Parking	0% (0)0% (0)	25% (3)0% (0)	25% (3)0% (0)	41.67% (5) 0% (0)	0% (0)0% (0)	0% (0)0% (0)	8.33% (1) 0% (0)	12	0	0
Recreation Services			16.67% (2)		0% (0)0%	16.67% (2) 0% (0)		12	0	0
Registrar's Office	25% (3)0%	58.33% (7)	16.67% (2)	0% (0)0%	0% (0)0%	0% (0)0%	0% (0)0%	12	0	0
Shuttle Service	. ,	. ,	, ,	. ,	. ,	(0) 16.67% (2)	.,	12	0	0
	0% (0) 27.27% (3)	0% (0) 45.45% (5)	0% (0) 18.18% (2)	0% (0) 0% (0)0%	(0) 0% (0)0%	0% (0) 0% (0)0%	0% (0) 9.09% (1)			
Student Accounts	0% (0)	0% (0)	0% (0) 9.09% (1)	(0)	(0)	(0)	0% (0) 9.09% (1)	11	0	0
Development Office	0% (0)	0% (0)	0% (0)	(0)	(0)	0% (0)	9.09% (1) 0% (0)	11	0	0
echnology Help Desk	50% (6)0% (0)	16.67% (2) 0% (0)	25% (3)0% (0)	0% (0)0% (0)	0% (0)0% (0)	0% (0)0% (0)	8.33% (1) 0% (0)	12	0	0
Tutor Center	8.33% (1) 0% (0)	16.67% (2) 0% (0)	33.33% (4) 0% (0)	0% (0)0% (0)	0% (0)0% (0)	33.33% (4) 0% (0)	8.33% (1) 0% (0)	12	0	0
Jniversity Catalog	8.33% (1) 0% (0)	33.33% (4) 0% (0)	33.33% (4) 0% (0)	0% (0)0% (0)	0% (0)0% (0)	8.33% (1) 0% (0)	16.67% (2) 0% (0)	12	0	0
Jniversity Email	. ,	. ,	16.67% (2) 0% (0)	. ,	. ,	. ,	0% (0)0% (0)	12	0	0
Iniversity Police	33.33% (4)	16.67% (2)	33.33% (4)	0% (0)0%	0% (0)0%	8.33% (1)	8.33% (1)	12	0	0
Jniversity Website			0% (0) 8.33% (1)				0% (0) 0% (0)0%	12	0	0
/eteran Services	0% (0) 8.33% (1) 0% (0)	(0) 8.33% (1) 0% (0)	0% (0) 16.67% (2) 0% (0)	(0) 0% (0)0% (0)	(0) 0% (0)0% (0)	(0) 50% (6)0% (0)	(0) 16.67% (2) 0% (0)	12	0	0
Volunteer Center	. ,	. ,	. ,		. ,	33.33% (4) 0% (0)	• •	12	0	0
			(•)	(3)	(0)	. ,	spondents	12		
						(skipped thi	s question)	2		

(skipped this question) 2

13. Is there something that you would like to share with us regarding our faculty, staff, or administrators that wasn't captured in the questions above?

1.	Education department faculty was outstanding, I had positive interactions with all staff and everyone was extremely helpful and knowledgeable.	

- 2. N/a
- 3. no

(skinnod

4. Very friendly and helpful staff in the cafeteria area in Hammond.

Total Respondents

(skipped		
this	10	
question)		

14. Is there something you would like to share with us regarding our offices, programs and services at Fitchburg State Univesity that wasn't captured in the questions above?

4

4

Total Respondents

3

1.	N/a
2.	Parking is a bit of a hassle. I feel as though there needs to be a bit of a better system when it comes to parking. I shouldn't be paying money for a parking pass and more often than not have to park in the free civic center.
3.	no
4	Office of Student Development has truly been a home to me and the staff in the admissions office are extremely helpful, kind, and knoledgable.

	Total Respondents	s
(skipped		
this	10	
question)		

15. Please select your level of agreement with the following statements:

	Very High	High	Average	Low	Very Low	Response Total	Points	Avg
Overall satisfaction with my experience with Fitchburg State University	(0)	33.33% (4)0% (0)	8.33% (1)0% (0)	0% (0)0% (0)	0% (0)0% (0)	12	0	0
Likelihood that I will recommend the University to others	75% (9)0% (0)	16.67% (2)0% (0)	8.33% (1)0% (0)	0% (0)0% (0)	0% (0)0% (0)	12	0	0
Likelihood that I will stay connected to the campus after completion of my degree	25% (3)0% (0)	50% (6)0% (0)	25% (3)0% (0)	0% (0)0% (0)	0% (0)0% (0)	12	0	0
				Total R	espondents	12		
				(skipped t	his question)	2		

16. As we have stated previously, we are always looking for feedback that will help us improve. Is there something more you would like to share with us about your overall experience at Fitchburg State University?

1. no

question)

2. I did not want to come here at first but the admissions open house in the fall completely changed my mind

after meeting the ed department. I could not be happier with my decision!
 The professors in the education department were phenomenal!

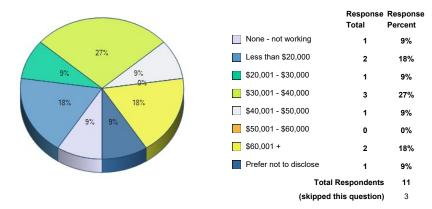
(skipped		
this	11	

17. As you prepare to leave Fitchburg State University, we would like to know about your short-term plans. Please mark each of the following as they relate to you currently.

	Yes	No	Not Applicable	Response Total	Points	Avg
I am currently employed or have a job offer in a field closely related to my current program of study	58.33% (7)0% (0)	41.67% (5)0% (0)	0% (0)0% (0)	12	0	0
I am currently employed or have a job offer in a field that is not related to my current program of study	41.67% (5)0% (0)	33.33% (4)0% (0)	25% (3)0% (0)	12	0	0
l am searching for employment in a field closely related to my current program of study	66.67% (8)0% (0)	16.67% (2)0% (0)	16.67% (2)0% (0)	12	0	0
I am searching for employment in a field not closely related to my current program of study	0% (0)0% (0)	83.33% (10)0% (0)	16.67% (2)0% (0)	12	0	0

I have been accepted into a graduate program to continue my education at Fitchburg State University	0% (0)0% (0)	58.33% (7)0% (0)	41.67% (5)0% (0)	12	0	0
I have been accepted into a graduate or doctoral program to continue my education at another institution	0% (0)0% (0)	58.33% (7)0% (0)	41.67% (5)0% (0)	12	0	0
I am not planning to continue my education at this time	16.67% (2)0% (0)	66.67% (8)0% (0)	16.67% (2)0% (0)	12	0	0
I am pursuing the military	0% (0)0% (0)	83.33% (10)0% (0)	16.67% (2)0% (0) Total Respondents (skipped this question)	12 12 2	0	0

18. What is your current or expected (if you are just starting a new position) annual salary?

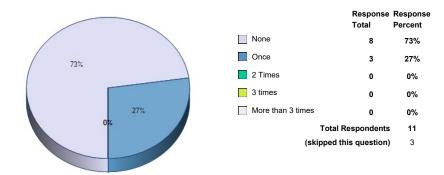


19. How would you rate the importance of the following while attending Fitchburg State University:

			-					
	Very Important	Important	Neutral	Unimportant	Very Unimportant	Response Total	Points	Avg
Small, New England campus	33.33% (4) 0% (0)	33.33% (4) 0% (0)	33.33% (4) 0% (0)	0% (0)0% (0)	0% (0)0% (0)	12	0	0
Low student-to-faculty ratio	41.67% (5) 0% (0)	25% (3)0% (0)	33.33% (4) 0% (0)	0% (0)0% (0)	0% (0)0% (0)	12	0	0
Accessible to my work/home/family	33.33% (4) 0% (0)	50% (6)0% (0)	16.67% (2) 0% (0)	0% (0)0% (0)	0% (0)0% (0)	12	0	0
Close-knit, friendly culture	25% (3)0% (0)	41.67% (5) 0% (0)	33.33% (4) 0% (0)	0% (0)0% (0)	0% (0)0% (0)	12	0	0
Diversity of student body	25% (3)0% (0)	33.33% (4) 0% (0)	41.67% (5) 0% (0)	0% (0)0% (0)	0% (0)0% (0)	12	0	0
Academic program(s)	41.67% (5) 0% (0)	41.67% (5) 0% (0)	16.67% (2) 0% (0)	0% (0)0% (0)	0% (0)0% (0)	12	0	0
Affordability	66.67% (8) 0% (0)	16.67% (2) 0% (0)	16.67% (2) 0% (0)	0% (0)0% (0)	0% (0)0% (0)	12	0	0
Faculty	41.67% (5) 0% (0)	41.67% (5) 0% (0)	16.67% (2) 0% (0)	0% (0)0% (0)	0% (0)0% (0)	12	0	0
Residential life	25% (3)0% (0)	33.33% (4) 0% (0)	25% (3)0% (0)	8.33% (1)0% (0)	8.33% (1)0% (0)	12	0	0
Facilities	16.67% (2) 0% (0)	50% (6)0% (0)	33.33% (4) 0% (0)	0% (0)0% (0)	0% (0)0% (0)	12	0	0
Financial Aid	30.77% (4) 0% (0)	30.77% (4) 0% (0)	38.46% (5) 0% (0)	0% (0)0% (0)	0% (0)0% (0)	13	0	0
Many activities in the region	8.33% (1)0% (0)	33.33% (4) 0% (0)	50% (6)0% (0)	0% (0)0% (0)	8.33% (1)0% (0)	12	0	0
Services/support to first generation students	8.33% (1)0% (0)	25% (3)0% (0)	58.33% (7) 0% (0)	0% (0)0% (0)	8.33% (1)0% (0)	12	0	0
Volunteer opportunities	8.33% (1)0% (0)	41.67% (5) 0% (0)	50% (6)0% (0)	0% (0)0% (0)	0% (0)0% (0)	12	0	0
Athletics	0% (0)0% (0)	25% (3)0% (0)	41.67% (5) 0% (0)	25% (3)0% (0)	8.33% (1)0% (0)	12	0	0
Military-friendly	8.33% (1)0% (0)	25% (3)0% (0)	58.33% (7) 0% (0)	8.33% (1)0% (0)	0% (0)0% (0)	12	0	0
LGBTQ-friendly	33.33% (4) 0% (0)	25% (3)0% (0)	33.33% (4) 0% (0)	8.33% (1)0% (0)	0% (0)0% (0)	12	0	0
Honors Program	0% (0)0% (0)	25% (3)0% (0)	66.67% (8) 0% (0)	8.33% (1)0% (0)	0% (0)0% (0)	12	0	0

Employment prospects	33.33% (4) 0% (0)	16.67% (2) 0% (0)	41.67% (5) 0% (0)	8.33% (1)0% (0)	0% (0)0% (0)	12	0	0
Internships	16.67% (2) 0% (0)	25% (3)0% (0)	50% (6)0% (0)	8.33% (1)0% (0)	0% (0)0% (0)	12	0	0
Study Abroad opportunities	8.33% (1)0% (0)	16.67% (2) 0% (0)	58.33% (7) 0% (0)	16.67% (2)0% (0)	0% (0)0% (0)	12	0	0
ROTC/National Guard	0% (0)0% (0)	25% (3)0% (0)	66.67% (8) 0% (0)	8.33% (1)0% (0)	0% (0)0% (0)	12	0	0
				Total	Respondents	12		
				(skipped	d this question)	2		

20. How many times did you change your major at Fitchburg State University?



21. As you finish your degree journey at Fitchburg State University, we would like to know how much your time here has impacted your growth. Please select the answer that best fits our impact on your growth below.

	Very Significant	Significant	No Change	Insignificant	Very Insignificant	Response Total	Points	Avg
Academic Growth (broadened your perception of the need to learn)	91.67% (11) 0% (0)	8.33% (1)0% (0)	0% (0)0% (0)	0% (0)0% (0)	0% (0)0% (0)	12	0	0
Personal Growth	75% (9)0% (0)	25% (3)0% (0)	0% (0)0% (0)	0% (0)0% (0)	0% (0)0% (0)	12	0	0
Professional Growth (broaden your understanding of the need to continue to learn to achieve your career goals)	83.33% (10) 0% (0)	16.67% (2) 0% (0)	0% (0)0% (0)	0% (0)0% (0)	0% (0)0% (0)	12	0	0
				Total	Respondents	12		

Total Respondents (skipped this question)

2

Total

2

10

0

0

0

Total Respondents

(skipped this question)

Response Response

Percent

17%

83%

0%

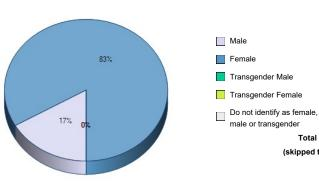
0%

0%

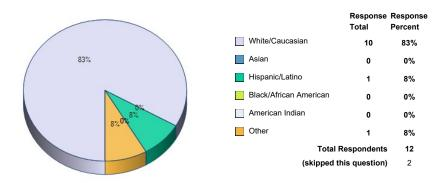
12

2

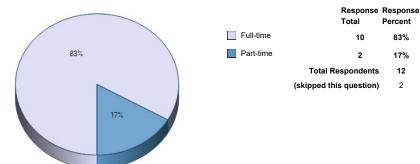
22. To which gender identity do you most identify?



23. To which racial heritage do you predominantly identif	23.	To which racial h	eritage do vou	predominantly	/ identify
-----------------------------------------------------------	-----	-------------------	----------------	---------------	------------



24. During your time at the University, did you attend full-time or part-time?



Percent

0%

42%

17%

8%

8%

25%

12

2

0

5

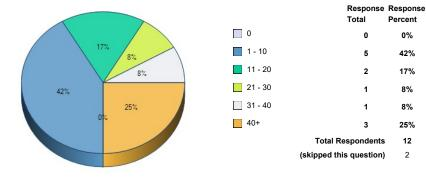
2

1

1

3

 $\textbf{25.} \ \text{During your time at the University, approximately how many hours did you work per week?}$



26. How many dependents do you have (not including yourself)?

