# FITCHBURG STATE UNIVERSITY

## Fifth Year Alumni Feedback (2013 14 Graduates)

Survey Title:

Fifth Year Alumni Feedback (2013/14)

## **Responses By Question Analysis:**

1. We would like to know about your short-term plans. Please mark each of the following as they relate to you currently:

	Yes	No	Not Applicable	Response Total	Points	Avg
I am currently employed or have a job offer in a field closely related to my degree	100% (3)0% (0)	0% (0)0% (0)	0% (0)0% (0)	3	0	0
I am currently employed or have a job offer in a field that is not related to my degree	0% (0)0% (0)	100% (3)0% (0)	0% (0)0% (0)	3	0	0
l am searching for employment in a field closely related to my degree	0% (0)0% (0)	100% (3)0% (0)	0% (0)0% (0)	3	0	0
l am searching for employment in a field not closely related to my degree	0% (0)0% (0)	100% (3)0% (0)	0% (0)0% (0)	3	0	0
I have been accepted into a graduate program to continue my education at Fitchburg State University	0% (0)0% (0)	100% (3)0% (0)	0% (0)0% (0)	3	0	0
I have been accepted into a graduate or doctoral program to continue my education at another institution	33.33% (1)0% (0)	66.67% (2)0% (0)	0% (0)0% (0)	3	0	0
I am not planning to continue my education at this time	66.67% (2)0% (0)	33.33% (1)0% (0)	0% (0)0% (0)	3	0	0
I am a member of the Armed Forces	0% (0)0% (0)	100% (3)0% (0)	0% (0)0% (0)	3	0	0
			Total Respondents	3		

2. How many times have you changed employers or been promoted since graduation five years ago?

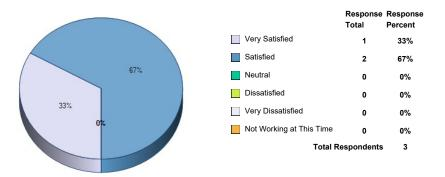
1. Twice

I was hired at my current job before graduation and have not once changed employers. I have been
promoted within two times from Accounting Assistant to a full time Accounting Position to Accounting Supervisor.

3. 1

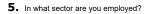
Total Respondents 3

3. Are you satisfied with the course of your career thus far?

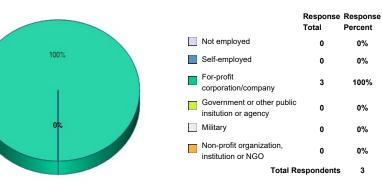


4. Where are you currently employed and what is your job title?

- 1. UniFirst Corp; Senior Internal Auditor
- 2. Wayne J. Griffin Electric, Inc. as Accounts Receivable Supervisor.
- 3. Edward Jones- Financial Advisor







6. Please select the industry that best describes your employer.

		Response Total	Response Percent
	N/A - Not working	0	0%
	Agriculture	0	0%
	67% Biotech/Pharmaceutical	0	0%
	Business Services	0	0%
	33% Communications/Marketing	/PR 0	0%
	0% Computer Science/Technol	ogy O	0%
	Education: Higher Educatio	n <b>o</b>	0%
	Education: PreK - High Sch	ool <b>0</b>	0%
	Engineering	0	0%
	Environment	0	0%
	Financial Services	1	33%
	Fine/Performing Arts	0	0%
	Food Service	0	0%
	Healthcare	0	0%
	Hospitality/Tourism/Travel	0	0%
		0	0%
	Law/Legal Services	0	
	Manufacturing	0	0% 0%
	Media/Journalism/Publishin		0%
	Medicine	• •	0%
	—	0	0%
	Military/Defense	0	0%
	Politics/Public Policy/Advoc		0%
	Retail	0	0%
	Social Services	0	0%
	Sports/Fitness	0	0%
	Technology	0	0%
	Other, please specify	2	67%
	Tota	I Respondents	3
	Service		
	Construction		
	are always interested in our Alumni's continued interest in their personal and professional develop all organizations have you joined since completing your program of study? And institue of Internal Auditors None	oment. Which, i	f any,
		espondents	2
skippe thi			
estion)			
ofession	believe that Fitchburg State Alumni are always expanding their body of knowledge and would like thal development activities you have engaged in since completion of you program of study? (i.e. a s, given presentation at conference or workshops, conducting scholarly research, licensures or c	ttended confere	nces or
,	Attended multiple conferences and trainings; completed Masters of Science in Business Ethics Compliance; currently working on Certified Internal Auditor	and	
	None		
		espondents	2
skippe thi			
estion)			
rrently i		untry in which y	ou
Sal	isbury, MA		

### 3. Leominster , MA

#### **Total Respondents** 3

 $\textbf{10.} \ \ \mathsf{Rate the quality of the following with respect to the degree you received five years ago:}$ 

	Excellent	Good	Fair	Poor	Response Total	Points	Avg
Quality of faculty instruction	0% (0)0% (0)	100% (3)0% (0)	0% (0)0% (0)	0% (0)0% (0)	3	0	0
Level of individual attention	0% (0)0% (0)	33.33% (1)0% (0)	66.67% (2)0% (0)	0% (0)0% (0)	3	0	0
Quality of academic advisement	33.33% (1)0% (0)	33.33% (1)0% (0)	0% (0)0% (0)	33.33% (1)0% (0)	3	0	0
Curriculum linked to job related skills and knowledge	0% (0)0% (0)	66.67% (2)0% (0)	33.33% (1)0% (0)	0% (0)0% (0)	3	0	0
Preparation to meet the demands of my job	0% (0)0% (0)	66.67% (2)0% (0)	33.33% (1)0% (0)	0% (0)0% (0)	3	0	0
Preparation to continue my education	0% (0)0% (0)	100% (3)0% (0)	0% (0)0% (0)	0% (0)0% (0)	3	0	0
			To	tal Respondents	3		

**11.** Please select your level of agreement with the following statements:

	Very High	High	Average	Low	Very Low	Response Total	Points	Avg
Overall satisfaction with my experience with Fitchburg State University	0% (0)0% (0)	66.67% (2)0% (0)	33.33% (1)0% (0)	0% (0)0% (0)	0% (0)0% (0)	3	0	0
				Total R	espondents	3		

12. Looking back at your academic career at Fitchburg State University, please select your level of agreement with the following:

	Strongly Agree	Agree	Neutral	Disagree	Strongly Disagree	Response Total	Points	Avg	
The social and interpersonal skills you developed have impacted your life	33.33% (1)0% (0)	66.67% (2)0% (0)	0% (0)0% (0)	0% (0)0% (0)	0% (0)0% (0)	3	0	0	
You have benefitted from the personal connections you made	66.67% (2)0% (0)	33.33% (1)0% (0)	0% (0)0% (0)	0% (0)0% (0)	0% (0)0% (0)	3	0	0	
You have benefitted from the social networks of which you were/are a part	(0)	33.33% (1)0% (0)	0% (0)0% (0)	33.33% (1)0% (0)	0% (0)0% (0)	3	0	0	
The benefits of attending were worth the financial cost	66.67% (2)0% (0)	33.33% (1)0% (0)	0% (0)0% (0)	0% (0)0% (0)	0% (0)0% (0)	3	0	0	
				Total F	Respondents	3			

## Total Respondents

 $\label{eq:13.1} \textbf{13.} \ \textbf{How well did Fitchburg State University prepare you in terms of the following skill sets:}$ 

	Very Well	Well	Neutral	Poorly	Very Poorly	Response Total	Points	Avg
Ability to think analytically and logically	0% (0)0% (0)	100% (3)0% (0)	0% (0)0% (0)	0% (0)0% (0)	0% (0)0% (0)	3	0	0
Ability to acquire new skills and knowledge on your own	0% (0)0% (0)	100% (3)0% (0)	0% (0)0% (0)	0% (0)0% (0)	0% (0)0% (0)	3	0	0
Ability to use the knowledge, ideas, or perspectives gained from your major field	0% (0)0% (0)	100% (3)0% (0)	0% (0)0% (0)	0% (0)0% (0)	0% (0)0% (0)	3	0	0
Ability to orally communicate well	33.33% (1) 0% (0)	33.33% (1) 0% (0)	33.33% (1) 0% (0)	0% (0)0% (0)	0% (0)0% (0)	3	0	0
Ability to judge information/ideas/actions/conclusions based on sources/methods/reasoning	33.33% (1) 0% (0)	66.67% (2) 0% (0)	0% (0)0% (0)	0% (0)0% (0)	0% (0)0% (0)	3	0	0
Ability to write effectively	0% (0)0% (0)	66.67% (2) 0% (0)	33.33% (1) 0% (0)	0% (0)0% (0)	0% (0)0% (0)	3	0	0
Ability to use information technology in intellectual and/or professional pursuits	0% (0)0% (0)	100% (3)0% (0)	0% (0)0% (0)	0% (0)0% (0)	0% (0)0% (0)	3	0	0
Ability to understand and appreciate cultural and ethnic differences between people	0% (0)0% (0)	33.33% (1) 0% (0)	33.33% (1) 0% (0)	33.33% (1) 0% (0)	0% (0)0% (0)	3	0	0
Ability to understand international perspectives on economic, political, social, and cultural issues	0% (0)0% (0)	100% (3)0% (0)	0% (0)0% (0)	0% (0)0% (0)	0% (0)0% (0)	3	0	0

Ability to gain an understanding of or appreciation for the arts	0% (0)0% (0)	66.67% (2) 0% (0)	33.33% (1) 0% (0)	0% (0)0% (0)	0% (0)0% (0)	3	0	0
Ability to understand and apply quantitative principles and methods	50% (1)0% (0)	50% (1)0% (0)	0% (0)0% (0)	0% (0)0% (0)	0% (0)0% (0)	2	0	0
Ability to understand scientific method	0% (0)0% (0)	66.67% (2) 0% (0)	33.33% (1) 0% (0)	0% (0)0% (0)	0% (0)0% (0)	3	0	0
				Total Res	spondents	3		

14. How well did Fitchburg State University prepare you for the following personal and professional situational skill sets:

	Very Well	Well	Neutral	Poorly	Very Poorly	Response Total	Points	Avg
Your ability to work as a member of a team or group	33.33% (1)0% (0)	66.67% (2)0% (0)	0% (0)0% (0)	0% (0)0% (0)	0% (0)0% (0)	3	0	0
Your ability to get along with people of diverse backgrounds and perspectives	33.33% (1)0% (0)	(0)		0% (0)0% (0)	0% (0)0% (0)	3	0	0
Your ability to lead others effectively	33.33% (1)0% (0)	66.67% (2)0% (0)	0% (0)0% (0)	0% (0)0% (0)	0% (0)0% (0)	3	0	0
Your ability to evaluate and choose between alternative courses of action	33.33% (1)0% (0)	66.67% (2)0% (0)	0% (0)0% (0)	0% (0)0% (0)	0% (0)0% (0)	3	0	0
Your awareness of contemporary issues and their cause and consequences	33.33% (1)0% (0)	66.67% (2)0% (0)	0% (0)0% (0)	0% (0)0% (0)	0% (0)0% (0)	3	0	0
				Total F	Respondents	3		

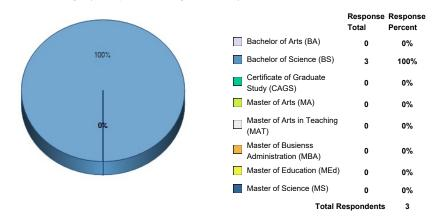
2

15. What did we not ask you about but you feel we should know?

1. N/A

(skipped this question)

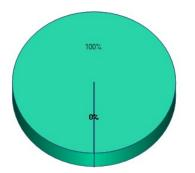
 $\label{eq:loss} \textbf{16.} \ \ \textbf{Please select the Degree you completed at Fitchburg State University from the list below.}$ 



**Total Respondents** 

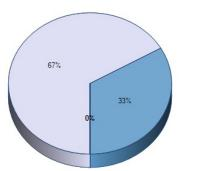
1

**17.** Please select the major field studied for your degree:



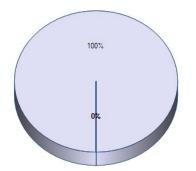
		Response Total	Response Percent
	Arts Education (MEd only)	0	0%
	Biology	0	0%
	Business Administration	3	100%
	Chemistry	0	0%
	Clinical Mental Health Counseling	0	0%
	Communication (MS only)	0	0%
	Communications Media	0	0%
	Computer Information Systems	0	0%
	Computer Science	0	0%
	Criminal Justice	0	0%
	Curriculum and Teaching (MEd only)	0	0%
	Early Childhood Education	0	0%
	Educational Leadership and Management (MEd only)	0	0%
	Economics	0	0%
	Elementary Education	0	0%
	English Studies	0	0%
	Environmental and Earth Science	0	0%
	Exercise and Sports Science	0	0%
	Game Design	0	0%
	Geographic Science and Technology	0	0%
	History	0	0%
	Human Services	0	0%
8	Industrial Technology	0	0%
	Interdisciplinary Studies	0	0%
	LECOM Early Acceptance	0	0%
	Mathematics	0	0%
	Middle School Education	0	0%
	Nursing - General	0	0%
	Nursing - LPN to Baccalaureatte	0	0%
	Nursing - RN to Baccalaureatte	0	0%
	Occupational/Vocational Education	0	0%
	Political Science	0	0%
	Psychological Science	0	0%
*	Science Education (MEd only)	0	0%
	Sociology	0	0%
	Special Education	0	0%
	Technology Education (Grades 5-12)	0	0%
	Total Re	spondents	3

**18.** To which gender identity do you most identify?



	Response Total	Response Percent
Male	2	67%
Female	1	33%
Transgender Male	0	0%
Transgender Female	0	0%
Do not identify as female, male or transgender	0	0%
Total Re	espondents	3

## **19.** To which racial heritage do you predominantly identify?



		Response Total	Response Percent
White/Cau	ıcasian	3	100%
Asian		0	0%
Hispanic/L	atino.	0	0%
Black/Afric	can American	0	0%
American	Indian	0	0%
Other		0	0%
	Total R	espondents	3

## 20. How many dependents do you have (not including yourself)?

