FITCHBURG STATE UNIVERSITY

First Year Alumni Feedback (2017/18 Graduates)

Survey Title:

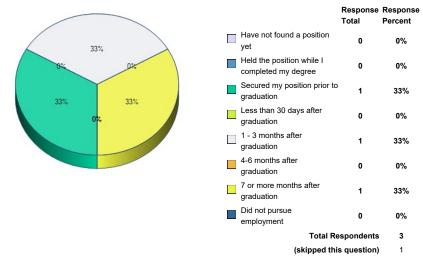
First Year Alumni Feedback (2017/18)

Responses By Question Analysis:

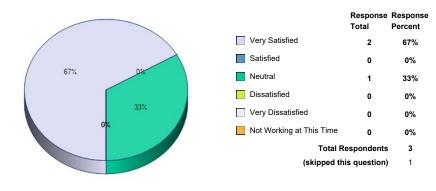
1. We would like to know about your short-term plans. Please mark each of the following as they relate to you currently:

	Yes	No	Not Applicable	Response Total	Points	Avg
l am currently employed or have a job offer in a field directly related to my degree	75% (3)0% (0)	25% (1)0% (0)	0% (0)0% (0)	4	0	0
I am currently employed or have a job offer in a field that is not related to my degree	0% (0)0% (0)	75% (3)0% (0)	25% (1)0% (0)	4	0	0
I am searching for employment in a field directly related to my degree	25% (1)0% (0)	50% (2)0% (0)	25% (1)0% (0)	4	0	0
I am searching for employment in a field not directly related to my degree	25% (1)0% (0)	50% (2)0% (0)	25% (1)0% (0)	4	0	0
I have been accepted into a graduate program to continue my education at Fitchburg State University	0% (0)0% (0)	60% (3)0% (0)	40% (2)0% (0)	5	0	0
I have been accepted into a graduate or doctoral program to continue my education at another institution	25% (1)0% (0)	50% (2)0% (0)	25% (1)0% (0)	4	0	0
I am not planning to continue my education at this time	0% (0)0% (0)	75% (3)0% (0)	25% (1)0% (0)	4	0	0
I am a member of the Armed Forces	0% (0)0% (0)	75% (3)0% (0)	25% (1)0% (0)	4	0	0
			Total Respondents	4		

2. How long did it take you to find your current position?



3. Are you satisfied with the course of your career thus far?

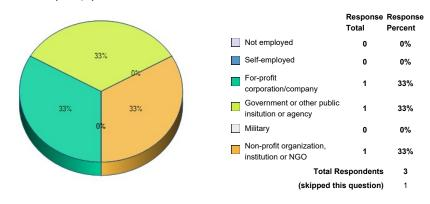


4. Where are you currently employed and what is your job title?

- 1. Daniel Webster Council, Boy Scouts of America; Exploring Executive
- 2. ClearGov, Municipal Data Consultant
- 3. Pusateri & Wilson, P.C. and legal assistant to the City Solicitor

Total Respondents
(skipped
this 1
question)

5. In what sector are you employed?



3

6. Please select the industry that best describes your employer.

		Response Total	Response Percent
	N/A - Not working	1	25%
0% 25% 25%	Agriculture	0	0%
	Biotech/Pharmaceutical	0	0%
0%	Business Services	0	0%
25% 25%	Communications/Marketing/PR	0	0%
0%	Computer Science/Technology	0	0%
	Education: Higher Education	0	0%
	Education: PreK - High School	0	0%
	Engineering	0	0%
	Environment	0	0%
	Financial Services	0	0%
	Fine/Performing Arts	0	0%
	Food Service	0	0%
	Healthcare	0	0%
	Hospitality/Tourism/Travel	0	0%
	Information Technology	0	0%
	Law/Legal Services	1	25%
	Manufacturing	0	0%
	Media/Journalism/Publishing	0	0%
	Medicine	0	0%
	Military/Defense	0	0%
	Politics/Public Policy/Advocacy	1	25%
	Retail	0	0%
	Social Services	0	0%
	Sports/Fitness	0	0%
	Technology	1	25%
	Other, please specify	0	0%
	Total Res	spondents	4

7. We are always interested in our Alumni's continued interest in their personal and professional development. Which, if any, professional organizations have you joined since completing your program of study?

1. N/A

2. Massachusetts Municipal Association, International City Management Association

		Total Respondents	2
(skipped	i		
this	s 2		
question)			
profession	believe that Fitchburg State Alumni are always expanding their body of knowledge and w hal development activities you have engaged in since completion of you program of stud s, given presentation at conference or workshops, conducting scholarly research, licens	ly? (i.e. attended confere	ences or
1.	N/A		
2.	MMA Conference		
3.	I have attended multiple conferences regarding political science as well as government	nt/law	
		Total Respondents	3

(skipped this 1 question)

9. We like to know where our graduates are in the world. Please provide us with the city and state or country in which you currently reside.

- 1. Warren MA
- 2. New Hampshire

- 3. Worcester, Massachusetts
- 4. Fitchburg, Massachusetts!

Total Respondents 4

10. Rate the quality of the following in respect to the degree you received one year ago:

	Excellent	Good	Fair	Poor	Response Total	Points	Avg
Quality of faculty instruction	75% (3)0% (0)	25% (1)0% (0)	0% (0)0% (0)	0% (0)0% (0)	4	0	0
Level of individual attention	75% (3)0% (0)	25% (1)0% (0)	0% (0)0% (0)	0% (0)0% (0)	4	0	0
Quality of academic advisement	75% (3)0% (0)	25% (1)0% (0)	0% (0)0% (0)	0% (0)0% (0)	4	0	0
Curriculum linked to job related skills and knowledge	75% (3)0% (0)	0% (0)0% (0)	0% (0)0% (0)	25% (1)0% (0)	4	0	0
Preparation to meet the demands of my job	75% (3)0% (0)	0% (0)0% (0)	25% (1)0% (0)	0% (0)0% (0)	4	0	0
Preparation to continue my education	60% (3)0% (0)	20% (1)0% (0)	20% (1)0% (0)	0% (0)0% (0)	5	0	0
			Tot	al Respondents	4		

11. Looking back at your academic career at Fitchburg State University, please select your level of agreement with the following:

	Strongly Agree	Agree	Neutral	Disagree	Strongly Disagree	Response Total	Points	Avg
The social and interpersonal skills you developed have impacted your life	50% (2)0% (0)	25% (1)0% (0)	25% (1)0% (0)	0% (0)0% (0)	0% (0)0% (0)	4	0	0
You have benefitted from the personal connections you made	50% (2)0% (0)	25% (1)0% (0)	0% (0)0% (0)	0% (0)0% (0)	25% (1)0% (0)	4	0	0
You have benefitted from the social networks of which you were/are a part	50% (2)0% (0)	25% (1)0% (0)	25% (1)0% (0)	0% (0)0% (0)	0% (0)0% (0)	4	0	0
The benefits of attending were worth the financial cost	50% (2)0% (0)	0% (0)0% (0)	25% (1)0% (0)	0% (0)0% (0)	25% (1)0% (0)	4	0	0
				Total	Respondents	4		

Total Respondents

12. How well did Fitchburg State University prepare you in terms of the following skill sets:

	Very Well	Well	Neutral	Poorly	Very Poorly	Response Total	Points	Avg
Ability to think analytically and logically	25% (1)0% (0)	75% (3)0% (0)	0% (0)0% (0)	0% (0)0% (0)	0% (0)0% (0)	4	0	0
Ability to acquire new skills and knowledge on your own	50% (2)0% (0)	50% (2)0% (0)	0% (0)0% (0)	0% (0)0% (0)	0% (0)0% (0)	4	0	0
Ability to use the knowledge, ideas, or perspectives gained from your major field	50% (2)0% (0)	25% (1)0% (0)	25% (1)0% (0)	0% (0)0% (0)	0% (0)0% (0)	4	0	0
Ability to orally communicate well	60% (3)0% (0)	20% (1)0% (0)	20% (1)0% (0)	0% (0)0% (0)	0% (0)0% (0)	5	0	0
Ability to judge information/ideas/actions/conclusions based on sources/methods/reasoning	75% (3)0% (0)	0% (0)0% (0)	25% (1)0% (0)	0% (0)0% (0)	0% (0)0% (0)	4	0	0
Ability to write effectively	75% (3)0% (0)	25% (1)0% (0)	0% (0)0% (0)	0% (0)0% (0)	0% (0)0% (0)	4	0	0
Ability to use information technology in intellectual and/or professional pursuits	25% (1)0% (0)	50% (2)0% (0)	25% (1)0% (0)	0% (0)0% (0)	0% (0)0% (0)	4	0	0
Ability to understand and appreciate cultural and ethnic differences between people	50% (2)0% (0)	0% (0)0% (0)	50% (2)0% (0)	0% (0)0% (0)	0% (0)0% (0)	4	0	0
Ability to understand international perspectives on economic, political, social, and cultural issues	75% (3)0% (0)	25% (1)0% (0)	0% (0)0% (0)	0% (0)0% (0)	0% (0)0% (0)	4	0	0
Ability to gain an understanding of or appreciation for the arts	50% (2)0% (0)	0% (0)0% (0)	25% (1)0% (0)	25% (1)0% (0)	0% (0)0% (0)	4	0	0
Ability to understand and apply quantitative principles and methods	50% (2)0% (0)	25% (1)0% (0)	0% (0)0% (0)	25% (1)0% (0)	0% (0)0% (0)	4	0	0
Ability to understand scientific method	50% (2)0% (0)	0% (0)0% (0)	50% (2)0% (0)	0% (0)0% (0)	0% (0)0% (0)	4	0	0
				Total Re	spondents	4		

13. How well did Fitchburg State University prepare you for the following personal and professional situational skill sets:

	tombarg otato omro	iony proparo j		mig percentar	ana protocoloi	iai ontaationio		
	Very Well	Well	Neutral	Poorly	Very Poorly	Response Total	Points	Avg
Your ability to work as member of a team or g	.,	25% (1)0% (0)	25% (1)0% (0)	25% (1)0% (0)	0% (0)0% (0)	4	0	0
Your ability to get alon with people of diverse backgrounds and perspectives	-	75% (3)0% (0)	0% (0)0% (0)	0% (0)0% (0)	0% (0)0% (0)	4	0	0
Your ability to lead oth effectively	ners 25% (1)0% (0)	50% (2)0% (0)	25% (1)0% (0)	0% (0)0% (0)	0% (0)0% (0)	4	0	0
Your ability to evaluate choose between alternative courses of action	e and 50% (2)0% (0)	50% (2)0% (0)	0% (0)0% (0)	0% (0)0% (0)	0% (0)0% (0)	4	0	0
Your awareness of contemporary issues a their cause and consequences	and 50% (2)0% (0)	50% (2)0% (0)	0% (0)0% (0)	0% (0)0% (0)	0% (0)0% (0)	4	0	0
				Total F	Respondents	4		

14. What did we not ask you about but you feel we should know?

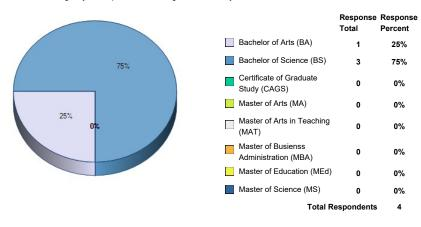
[No Answer Entered]

No responses were entered for this question.

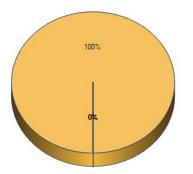
Total Respondents 0

(skipped this question) 4

15. Please select the Degree you completed at Fitchburg State University from the list below.

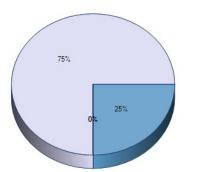


 $\label{eq:16.1} \textbf{16.} \ \text{Please select the major field studied for your degree:}$



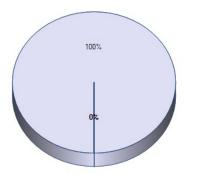
		Response Total	Response Percent
	Arts Education (MEd only)	0	0%
	Biology	0	0%
	Business Administration	0	0%
	Chemistry	0	0%
	Clinical Mental Health Counseling	0	0%
	Communication (MS only)	0	0%
	Communications Media	0	0%
	Computer Information Systems	0	0%
	Computer Science	0	0%
	Criminal Justice	0	0%
	Curriculum and Teaching (MEd only)	0	0%
	Early Childhood Education	0	0%
	Educational Leadership and Management (MEd only)	0	0%
	Economics	0	0%
	Elementary Education	0	0%
	English Studies	0	0%
	Environmental and Earth Science	0	0%
	Exercise and Sports Science	0	0%
	Game Design	0	0%
	Geographic Science and Technology	0	0%
	History	0	0%
	Human Services	0	0%
	Industrial Technology	0	0%
	Interdisciplinary Studies	0	0%
	LECOM Early Acceptance	0	0%
	Mathematics	0	0%
	Middle School Education	0	0%
23	Nursing - General	0	0%
	Nursing - LPN to Baccalaureatte	0	0%
	Nursing - RN to Baccalaureatte	0	0%
	Occupational/Vocational Education	0	0%
	Political Science	4	100%
	Psychological Science	0	0%
1	Science Education (MEd only)	0	0%
	Sociology	0	0%
	Special Education	0	0%
	Technology Education (Grades 5-12)	0	0%
	Total Re	spondents	4

17. To which gender identity do you most identify?



	Response Total	Response Percent
Male	3	75%
Female	1	25%
Transgender Male	0	0%
Transgender Female	0	0%
Do not identify as female, male or transgender	0	0%
Total Re	4	

 $\textbf{18.} \ \ \text{To which racial heritage do you predominantly identify}?$



	Response Total	Response Percent
White/Caucasian	4	100%
Asian	0	0%
Hispanic/Latino	0	0%
Black/African Ameri	can 0	0%
American Indian	0	0%
Other	0	0%
	Total Respondents	4

19. How many dependents do you have (not including yourself)?

	Response Total	Response Percent
1	0	0%
2	0	0%
3	0	0%
4	0	0%
5	0	0%
5+	0	0%
	Total Respondents	0
	(skipped this question)	4